

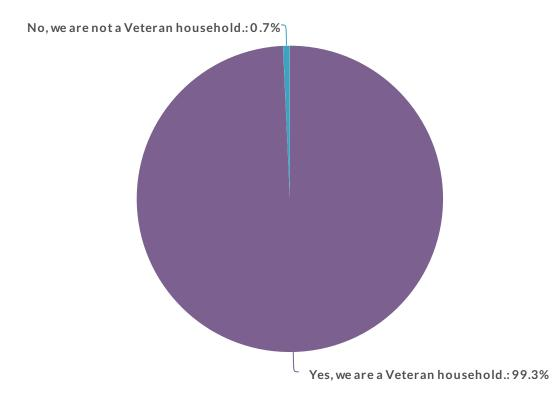
VA Mortgage Sample Data - Live Data

1. Response Counts

Completion Rate:	100%		
		Complete	135
		Partial	0
		Disqualified	0

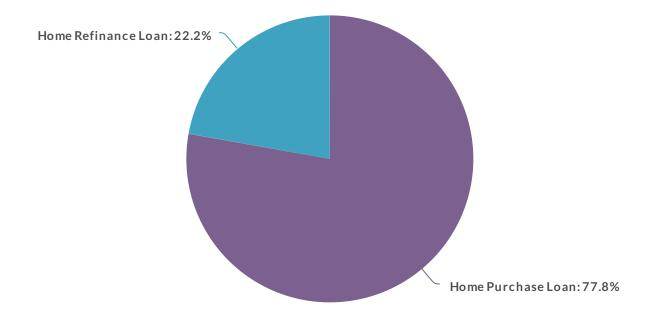
Total 135

2. Is Respondent A US Veteran?



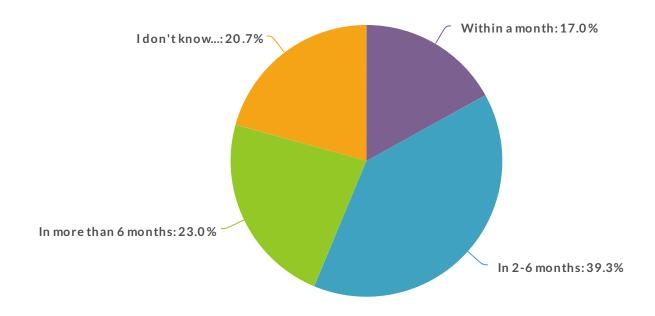
Value	Percent		Count
Yes, we are a Veteran household.	99.3%		133
No, we are not a Veteran household.	0.7%		1
		Total	134

3. Is This A New Purchase or Refi Referral?



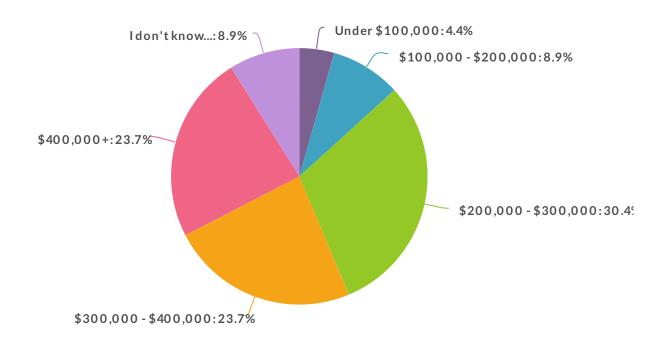
Value	Percent		Count
Home Purchase Loan	77.8%		105
Home Refinance Loan	22.2%		30
		Total	135

4. When Is Respondent Planning To Take Next Step?



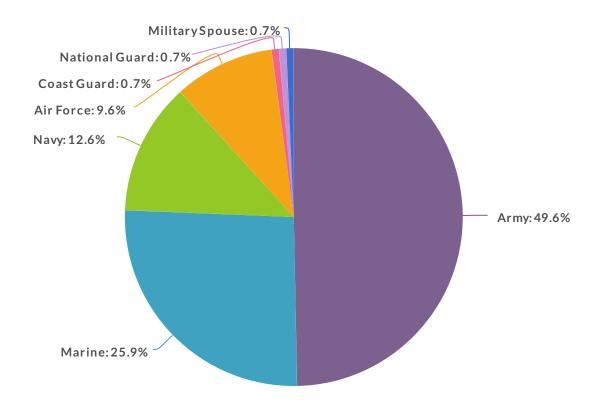
Value	Percent	Count
Within a month	17.0%	23
In 2-6 months	39.3%	53
In more than 6 months	23.0%	31
Idon't know	20.7%	28
		Total 135

5. How Much Does Respondent Intend To Borrow If Possible?



Value	Percent		Count
Under \$100,000	4.4%		6
\$100,000 - \$200,000	8.9%		12
\$200,000 - \$300,000	30.4%		41
\$300,000 - \$400,000	23.7%		32
\$400,000+	23.7%		32
Idon'tknow	8.9%		12
		Total	135

6. Branch of Service



Value	Percent		Count
Army	49.6%		67
Marine	25.9%		35
Navy	12.6%		17
Air Force	9.6%		13
Co ast Guard	0.7%		1
Natio nal Guard	0.7%		1
Military Spouse	0.7%		1
		Total	135

7. Estimated Credit FICO Score

