

Oxenford Studios (OXN)



Boxing



Table Tennis

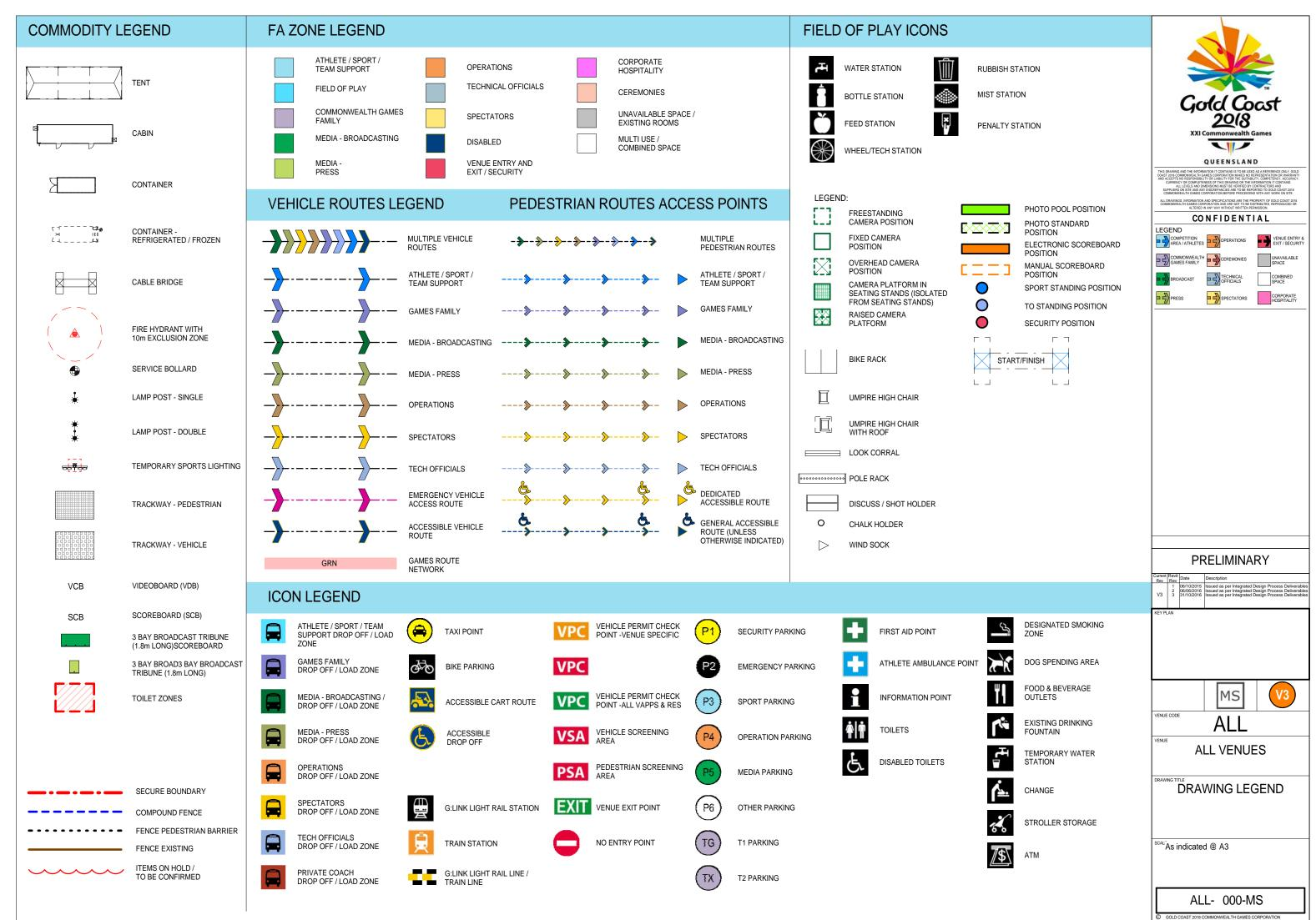


Squash

Publication V3

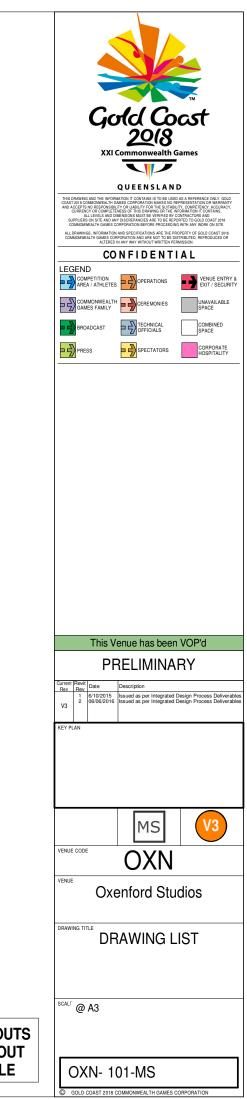
31 October 2016



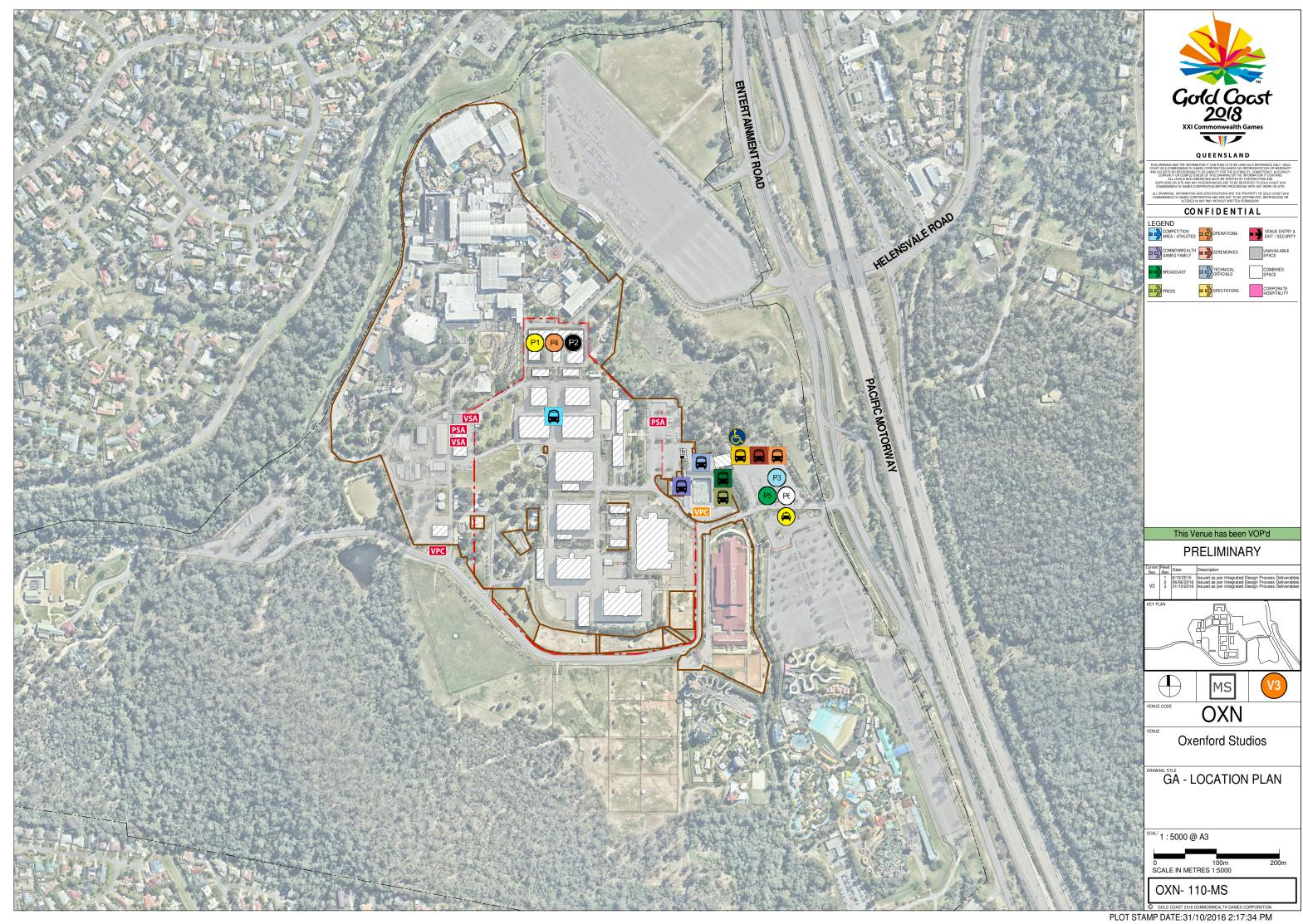


PLOT STAMP DATE: 31/10/2016 8:42:14 AM

DRAWING LIST - COVER SHEET					
SHEET No.	SHEET NAME	SCALE			
110 LOCATION PLAN	S				
110-MS	GA - LOCATION PLAN	1:5000			
115 SITE PLANS					
115-MS	GA - SITE PLAN	1:2000			
120 COMPOUND PLA	NS				
120-MS	GA - COMPOUND PLAN - ZONE 1	1:500			
121-MS	GA - COMPOUND PLAN - ZONE 2	1:500			
122-MS	GA - COMPOUND PLAN - ZONE 3	1:500			
123-MS	GA - COMPOUND PLAN - ZONE 9	1:500			
124-MS	GA - COMPOUND PLAN - ZONE 10	1:500			
150 VENUE PLANS					
150-BD	GA - VENUE GROUND - ZONE 4 (BADMINTON TRAINING)	1:500			
151-BX	GA - VENUE GROUND - ZONE 5 (BOXING)	1:500			
152-TT(M)	GA - VENUE GROUND - ZONE 6 (TABLE TENNIS TRAINING)	1:500			
153-TT(S)	GA - VENUE GROUND - ZONE 7 (TABLE TENNIS)	1:500			
154-SQ	GA - VENUE GROUND - ZONE 8 (SQUASH)	1:500			
155-BX	SEATING BOWL + TRIBUNE LAYOUT - BOXING	1:250			
156-TT(M)	SEATING BOWL + TRIBUNE LAYOUT - TABLE TENNIS MATCH				
157-TT(S)	SEATING BOWL + TRIBUNE LAYOUT - TABLE TENNIS SHOW	1:250			
158-SQ(S)	SEATING BOWL + TRIBUNE LAYOUT - SQUASH	1:250			
210 FOP RCP					
210-BX	FOP RCP - BOXING	1:250			
213-TT(M)	FOP RCP - TABLE TENNIS MATCH	1:250			
214-TT(S)	FOP RCP - TABLE TENNIS SHOW	1:250			
215-SQ(M)	FOP RCP - SQUASH MATCH	1:250			
216-SQ(S)	FOP RCP - SQUASH SHOW	1:250			
220 FOP SECTIONS					
220-BX	FOP SECTIONS - BOXING	1:250			
222-TT(M)	FOP SECTIONS - TABLE TENNIS MATCH	1:250			
223-TT(S)	FOP SECTIONS - TABLE TENNIS SHOW	1:250			
224-SQ(M)	FOP SECTIONS - SQUASH MATCH	1:250			
225-SQ(S)	FOP SECTIONS - SQUASH SHOW	1:250			
240 FF&E ROOM LAY					
240 FF&E ROOM LAT 240-08.01.01	FF&E ROOM LAYOUTS - 08.03.01 - WORKFORCE BREAK	1:250			
240-08.01.01	FF&E ROOM LAYOUTS - 13.01.01 - VENUE MEDIA CENTRE	1:250			
240-25.01.01	FF&E ROOM LAYOUTS - 25.01.01 - EVENT CONTROL ROOM SUITE	1:250			

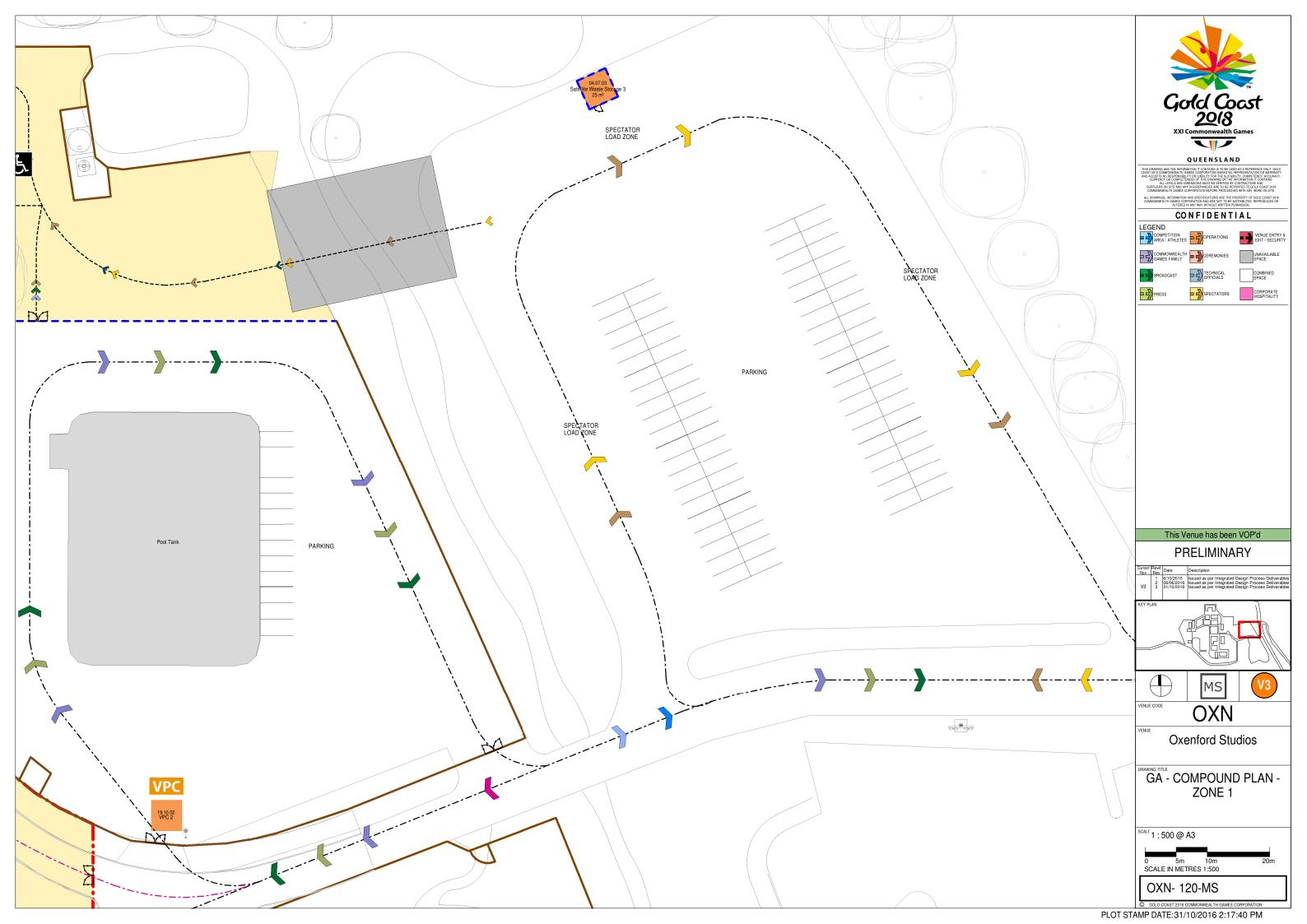


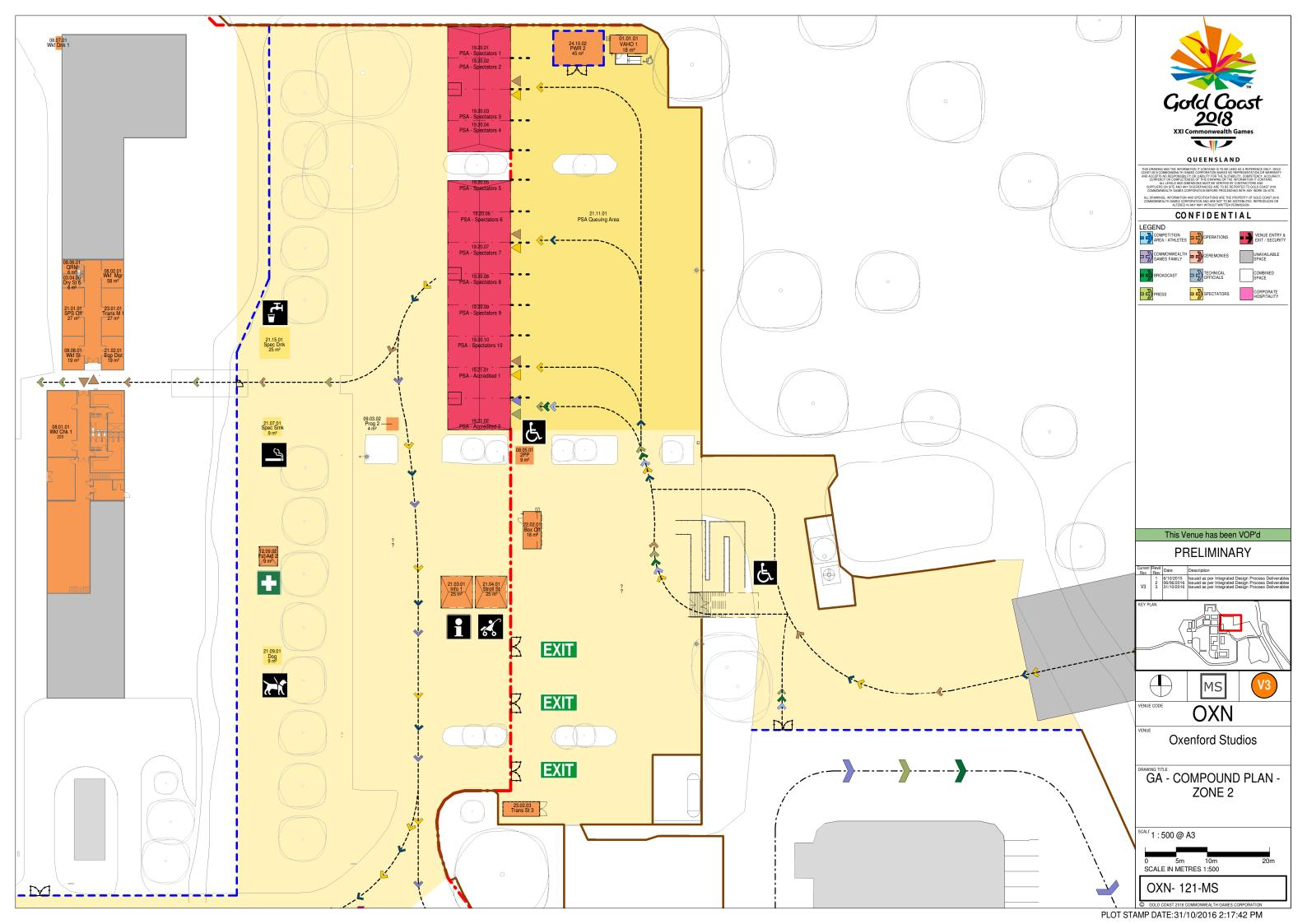
FOR ALL TYPICAL ROOM LAYOUTS **REFER TO TYPICAL FF&E LAYOUT** DRAWINGS WHERE APPLICABLE



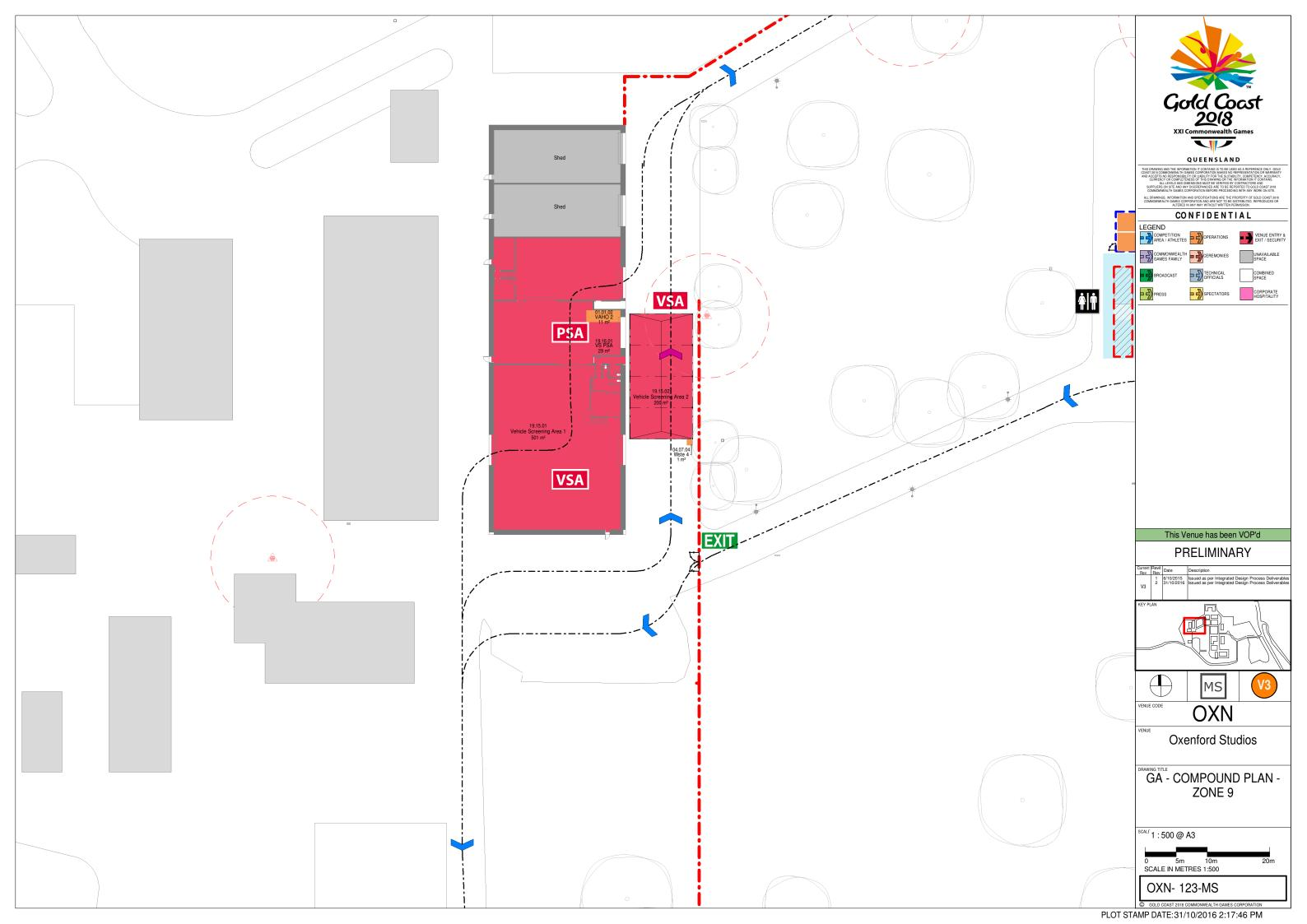


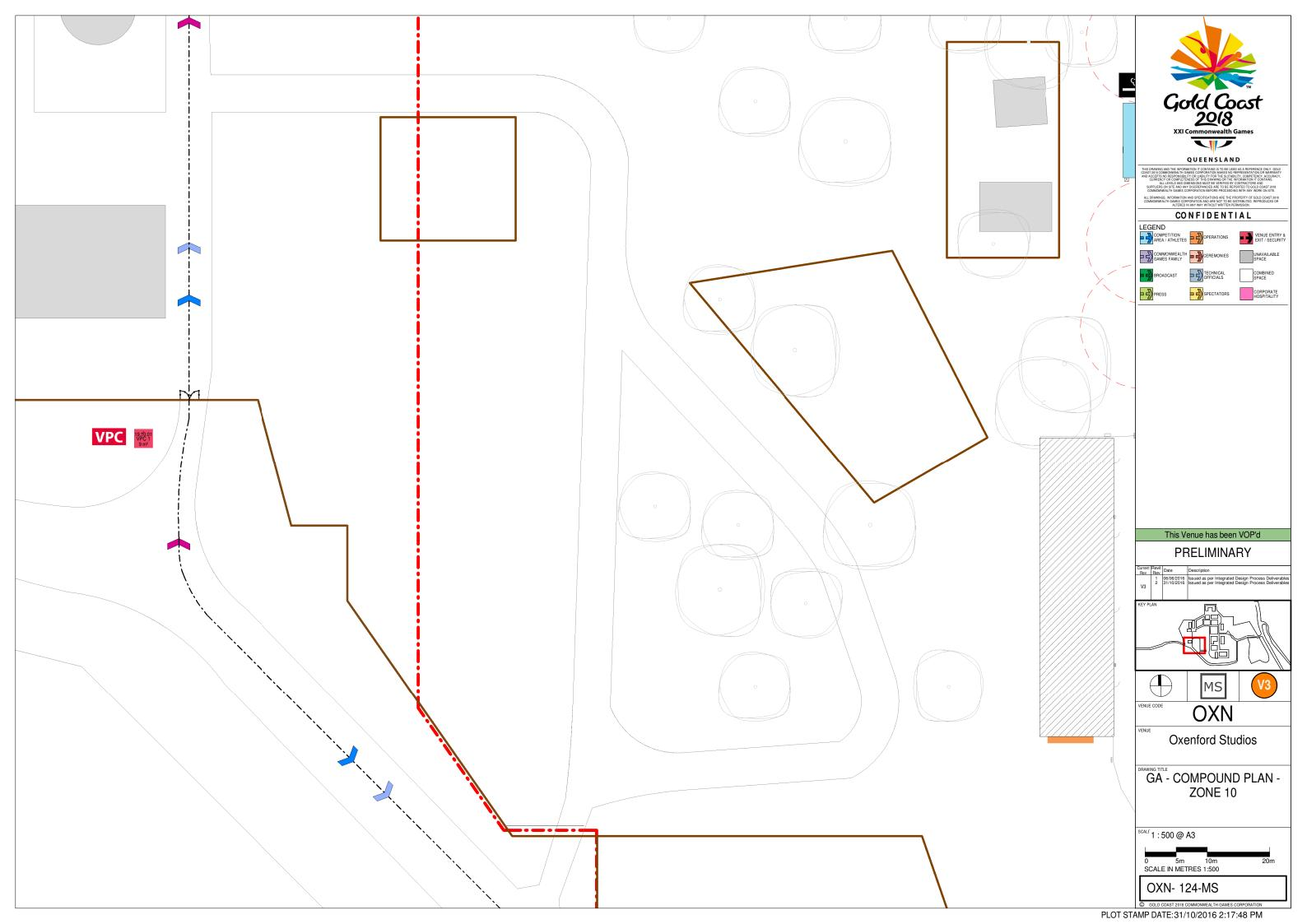
PLOT STAMP DATE: 31/10/2016 2:17:38 PM



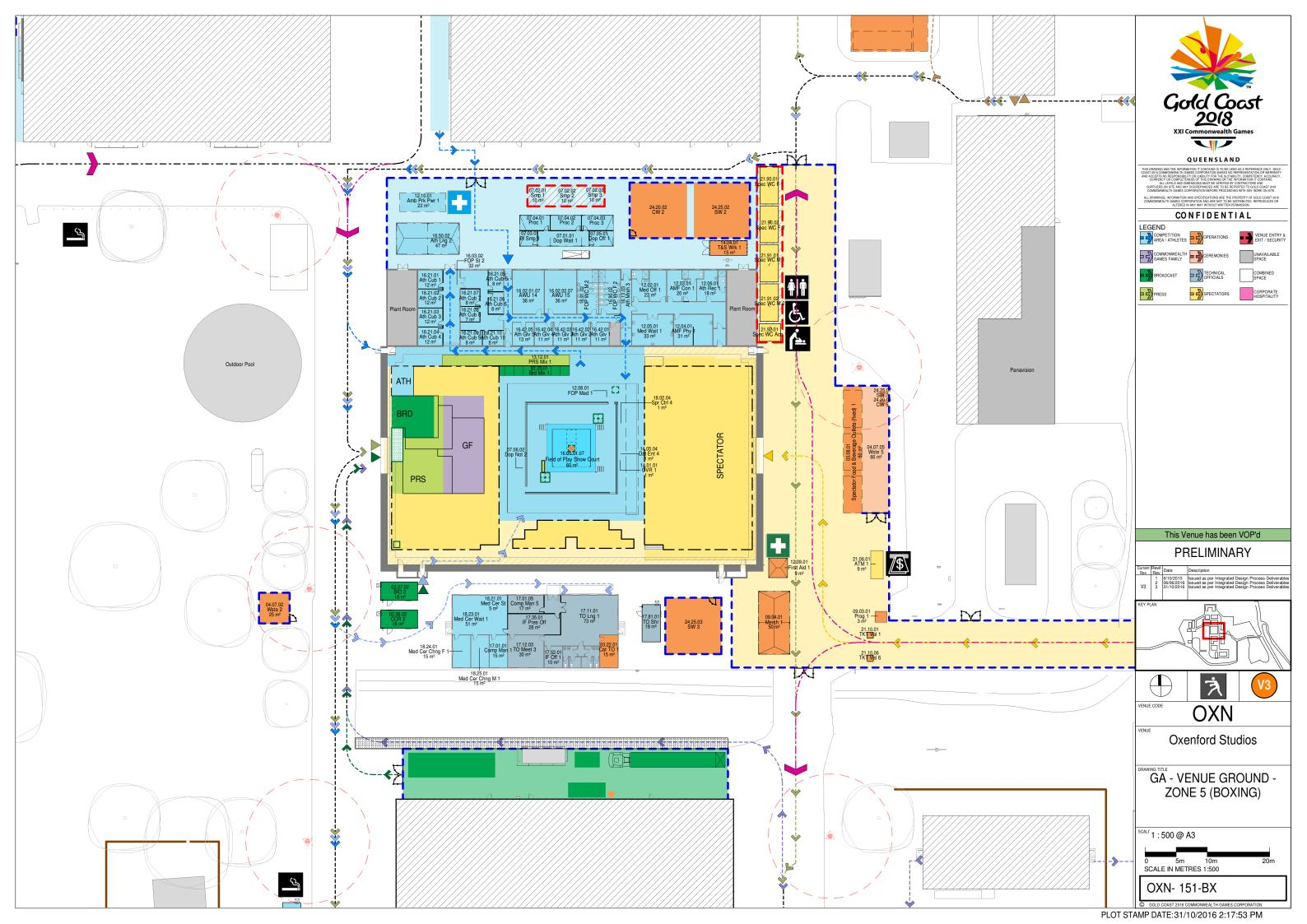






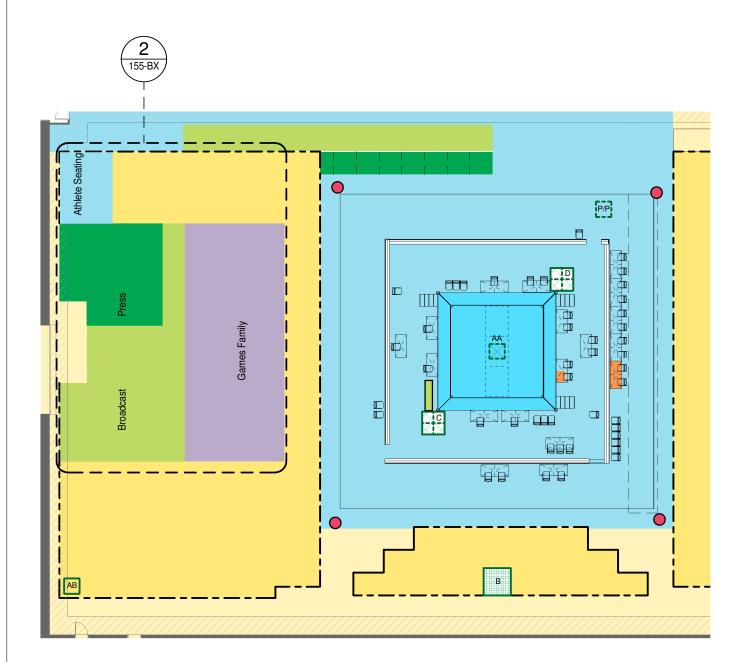







CAM	CAMERA PLATFORM & FOOTPRINTS - BX					
Platform	Platform Description					
В	RAISED PLATFORM	5400	1800			
В	RAISED PLATFORM	1800	1800			
С	Fixed Camera Platform	1500	1500			
D	Fixed Camera Platform	1500	1500			

CAMERA POSITIONS - BX						
Footprint	W					
AA	Overhead Camera Position	1000	1000			
AB	Fixed Camera Position	1000	1000			
P/P	Footprint Camera Position	1000	1000			



SEATING BOWL - BOXING SCALE 1:250



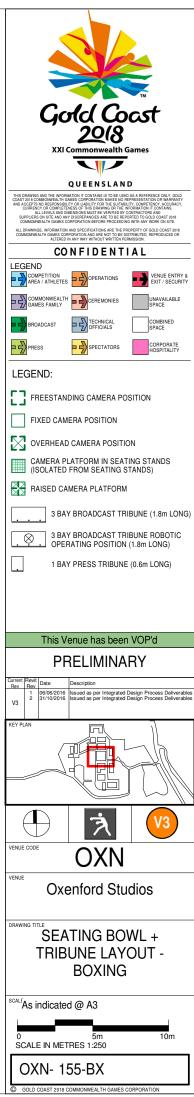
TRIBUNE LAYOUT - BOXING SCALE 1:100 TR

Tribune Ty

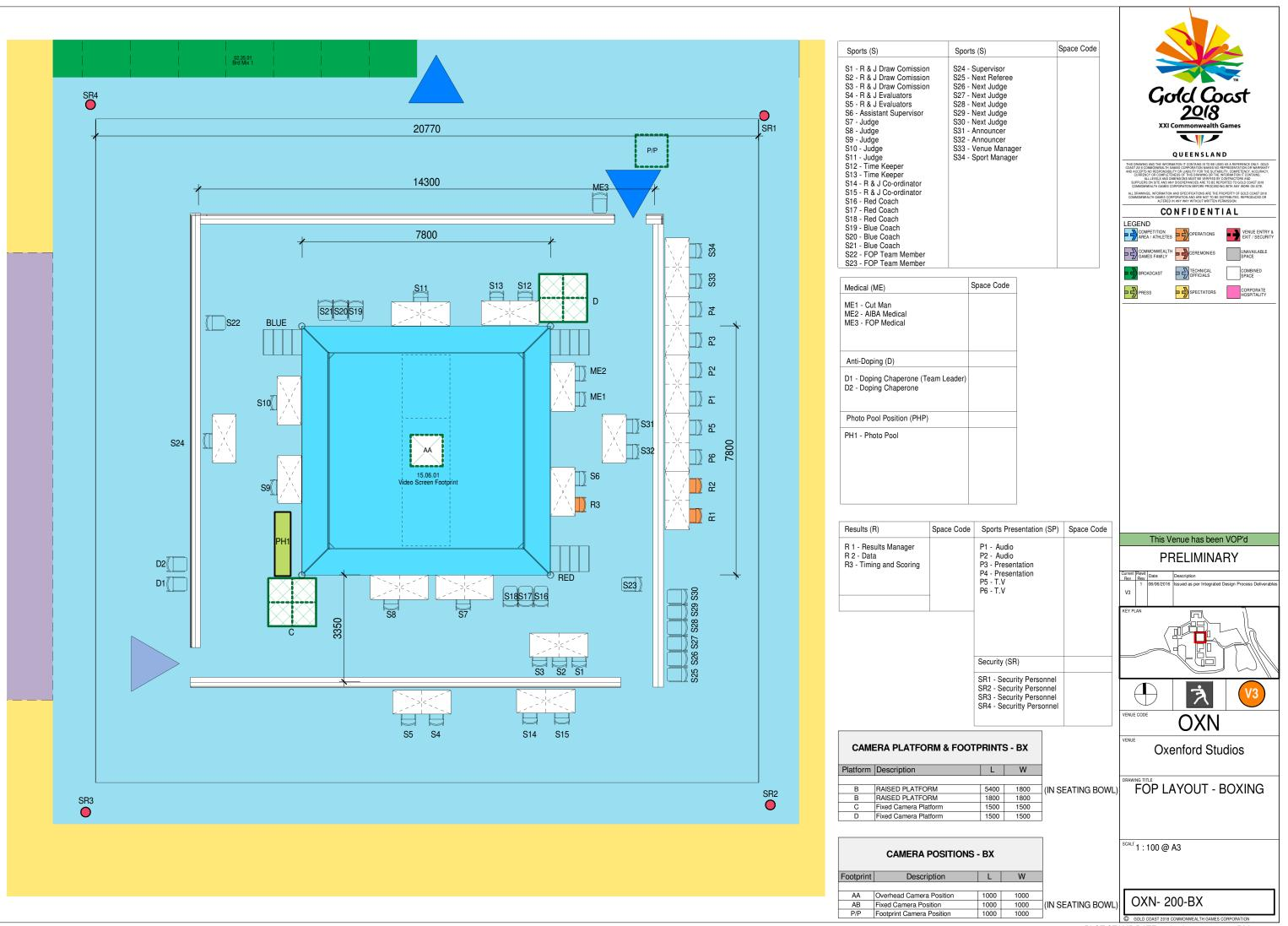
3 Bay Broadcast Tribune (1 1 Bay Press Tribune (0.6m

IBUNES - BX						
ypes	Total					
.8m Long)	6					
Long)	40					

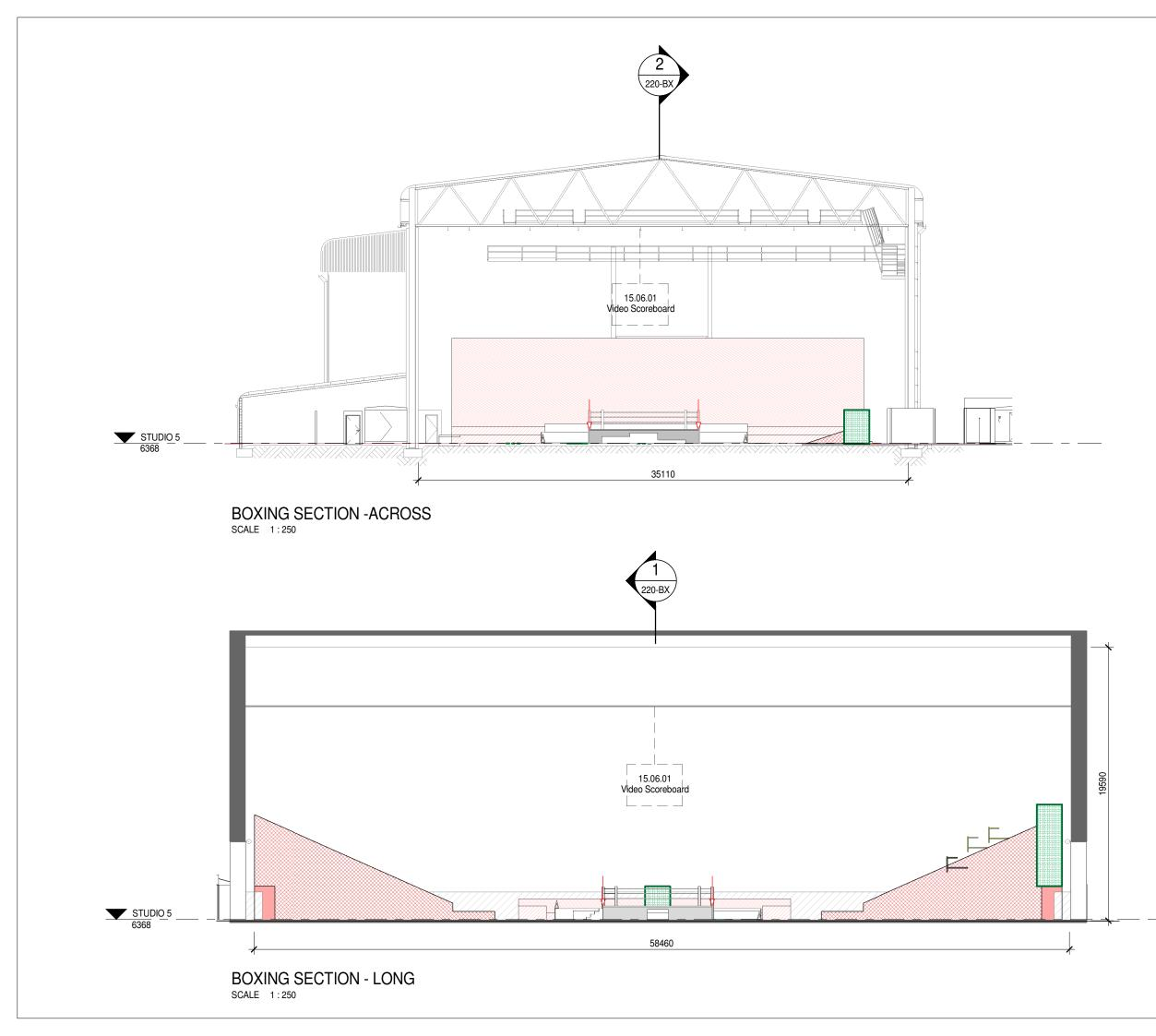




PLOT STAMP DATE:31/10/2016 2:18:05 PM

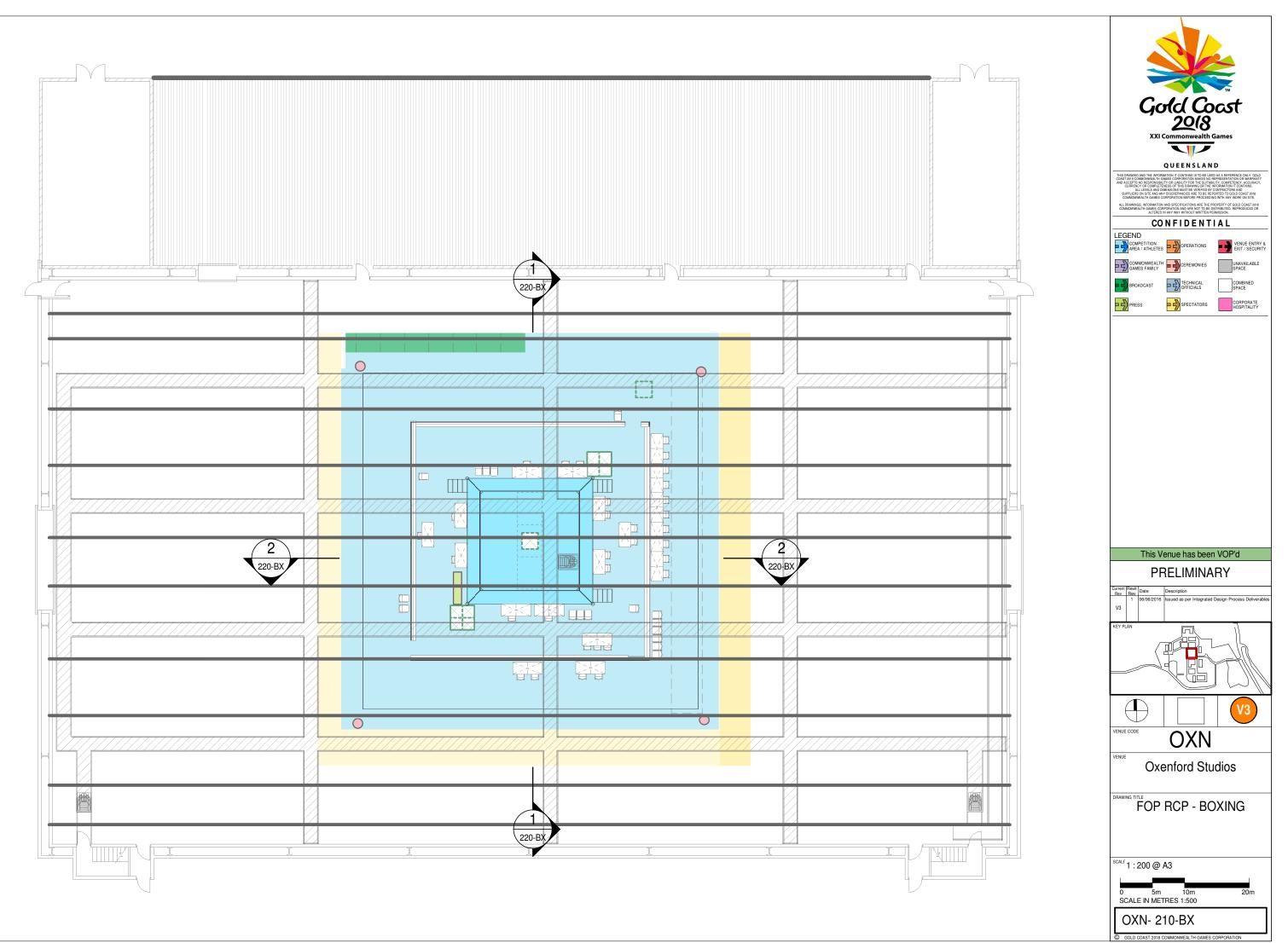


PLOT STAMP DATE:31/10/2016 2:18:16 PM

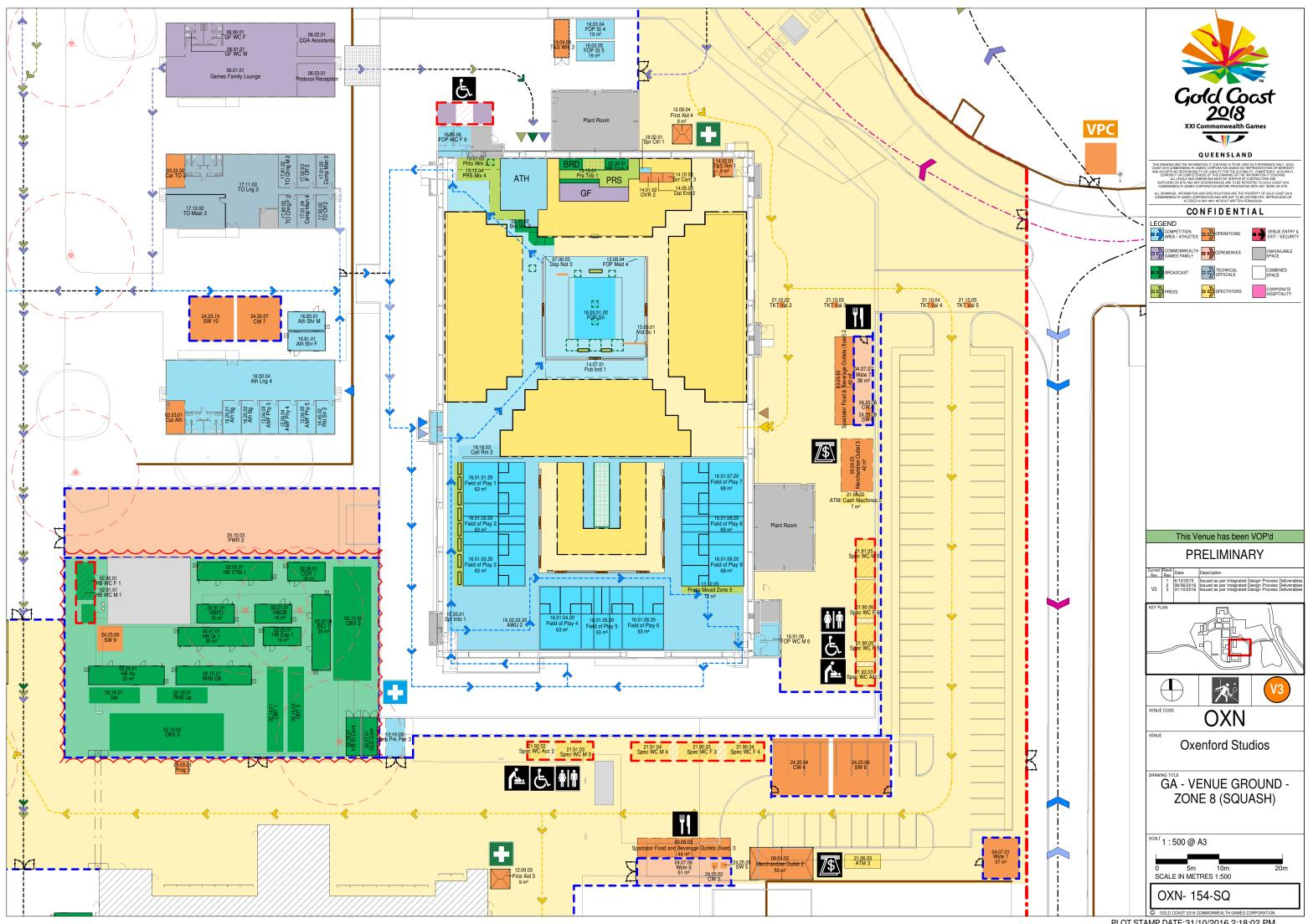




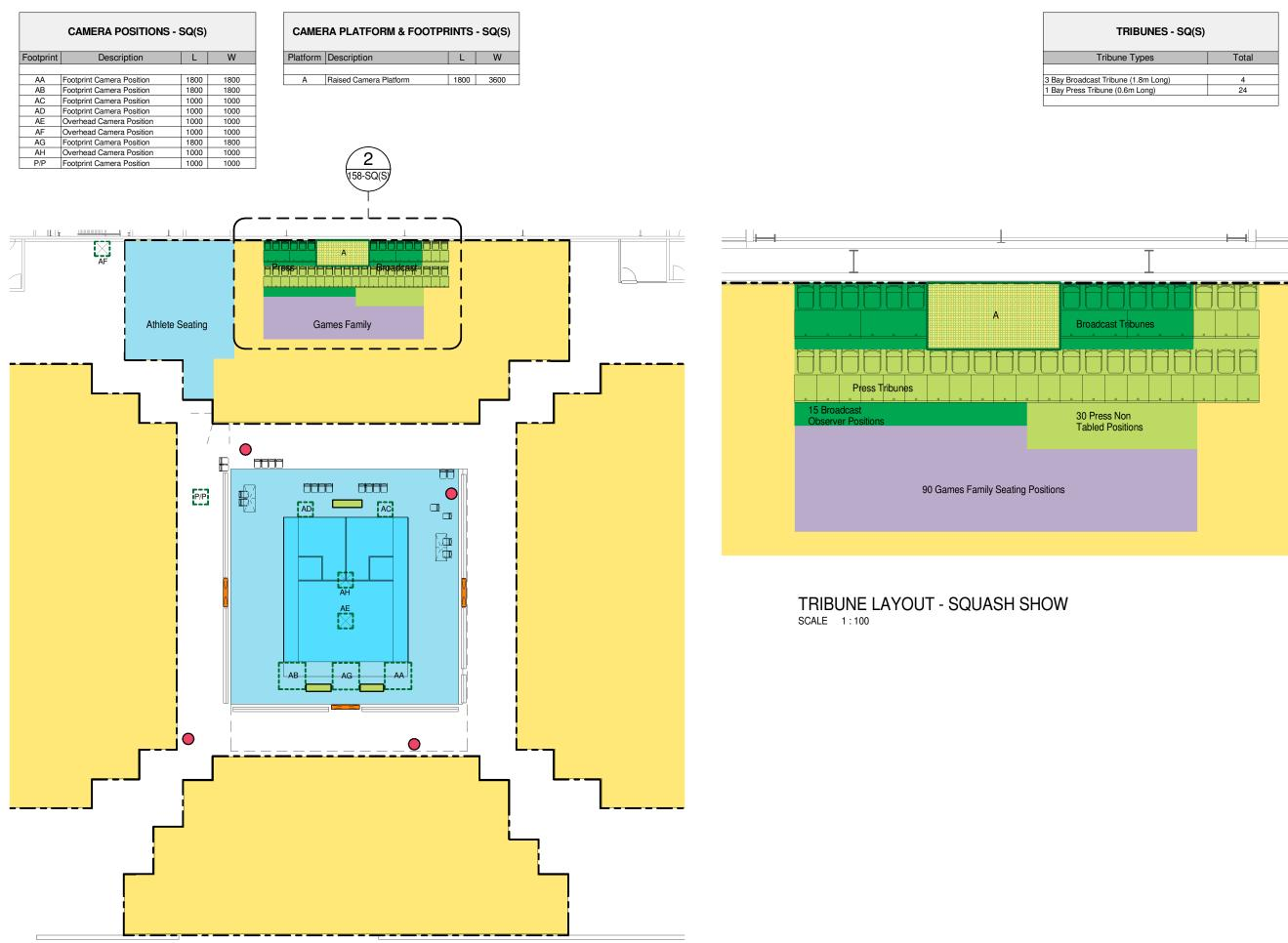
PLOT STAMP DATE: 31/10/2016 2:19:03 PM



PLOT STAMP DATE:31/10/2016 2:18:28 PM

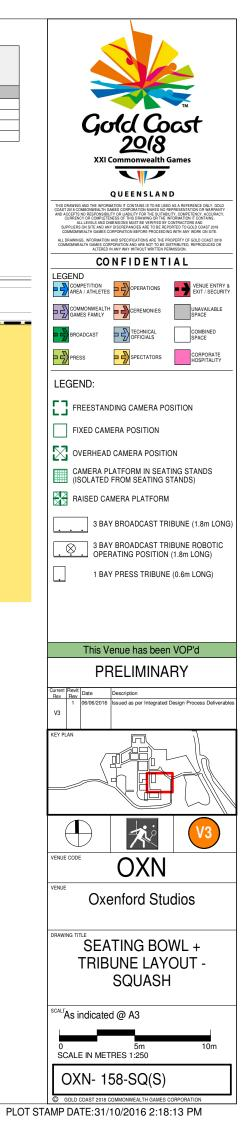


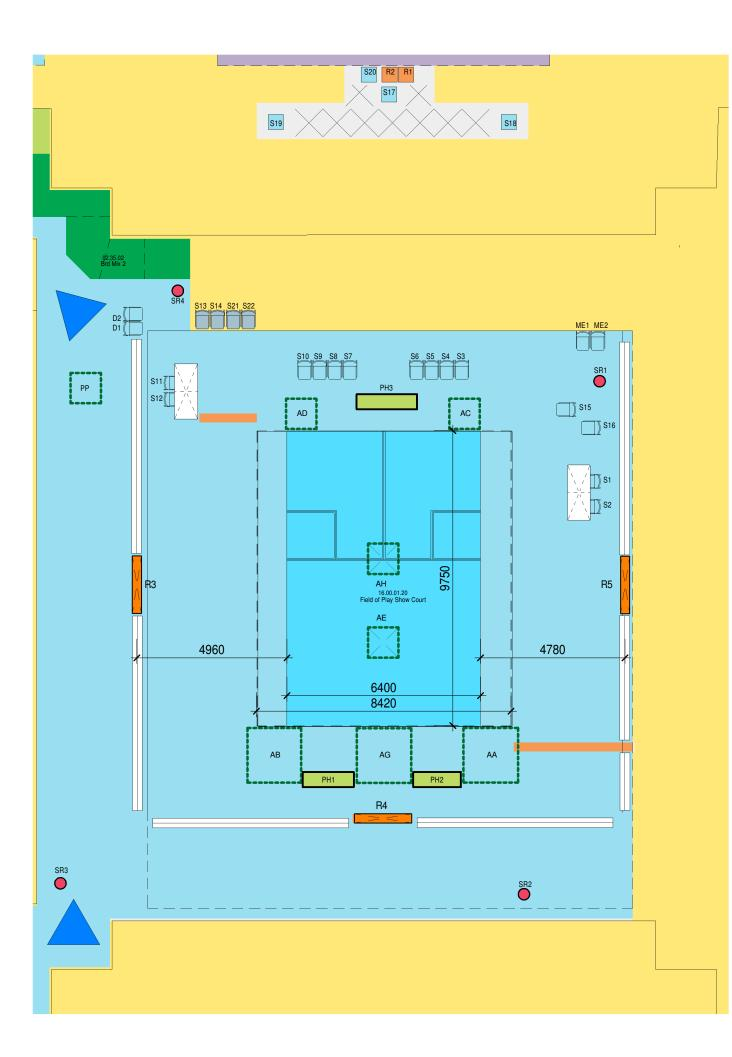
PLOT STAMP DATE: 31/10/2016 2:18:02 PM



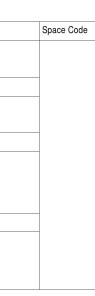
SEATING BOWL - SQUASH SHOW SCALE 1:250

IBUNES - SQ(S)	
Types	Total
(1.8m Long)	4
m Long)	24



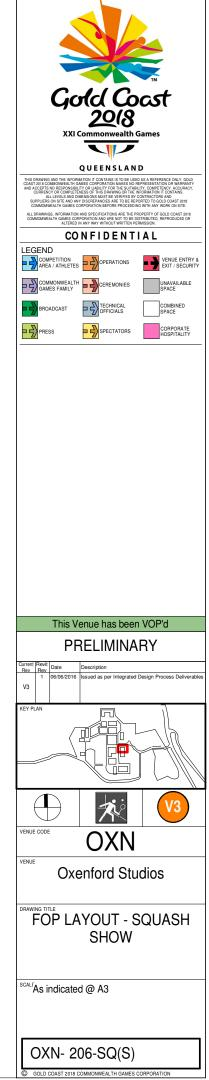


Sports	(S)	Space Code	Medica	I (ME)		
S1 - Co S2 - At S3 - M	hlete			FOP Medical FOP Medical		
S4 - Co S5 - At	bach		Anti-Do	Anti-Doping (D)		
S5 - At S6 - At S7 - At S8 - At	hlete hlete		D1 - Do D2 - Do	pping Chaperone poping Chaperone		
S9 - Co	bach		Photo	Pool Position (PH)		
S10 - Manager S11 - Coach S12 - Coach S13 - Court Attendant S14 - Court Attendant S15 - FOP Team Leader			PH2 - F	Photo Pool Photo Standard Position Photo Standard Position		
S17 - F	Sport Equipment team Referee		Securit	y (SR)		
S19 - A S20 - A S21 - 0	Assistant Referee Assistant Referee Assesor Court Attendant Court Attendant		SR2 - 5 SR3 - 5	Security Personnel Security Personnel Security Personnel Security Personnel		
Results	(R)	Space Code]			
R2 - Res	sults Data Entry sults Data Entry					
R2 - Res R3 - Pla R4 - Pla	sults Data Entry sma Scoreboard sma Scoreboard sma Scoreboard	IS - SQ(S)]		
R2 - Res R3 - Pla R4 - Pla R5 - Pla	sults Data Entry sma Scoreboard sma Scoreboard CAMERA POSITION					
R2 - Res R3 - Pla R4 - Pla R5 - Pla	sults Data Entry sma Scoreboard sma Scoreboard sma Scoreboard	IS - SQ(S)				
R2 - Res R3 - Pla R4 - Pla R5 - Pla	sults Data Entry sma Scoreboard sma Scoreboard sma Scoreboard CAMERA POSITION Description Footprint Camera Position	L 1800	1800			
R2 - Res R3 - Pla R4 - Pla R5 - Pla	sults Data Entry sma Scoreboard sma Scoreboard CAMERA POSITION Description Footprint Camera Position Footprint Camera Position	L 1800 1800	1800 1800			
R2 - Res R3 - Pla R4 - Pla R5 - Pla	sults Data Entry sma Scoreboard sma Scoreboard cAMERA POSITION Description Footprint Camera Position Footprint Camera Position Footprint Camera Position	L 1800 1800 1000	1800 1800 1000			
R2 - Res R3 - Pla R4 - Pla R5 - Pla	sults Data Entry sma Scoreboard sma Scoreboard sma Scoreboard CAMERA POSITION Description Footprint Camera Position Footprint Camera Position Footprint Camera Position	L 1800 1800 1000 1000	1800 1800 1000 1000			
R2 - Res R3 - Pla R4 - Pla R5 - Pla	sults Data Entry sma Scoreboard sma Scoreboard sma Scoreboard CAMERA POSITION Description Footprint Camera Position Footprint Camera Position Footprint Camera Position Footprint Camera Position Overhead Camera Position	L 1800 1800 1000 1000 1000	1800 1800 1000 1000 1000			
R2 - Re: R3 - Pla R4 - Pla R5 - Pla	sults Data Entry sma Scoreboard sma Scoreboard sma Scoreboard CAMERA POSITION Description Footprint Camera Position Footprint Camera Position Footprint Camera Position Footprint Camera Position Overhead Camera Position	L 1800 1800 1000 1000 1000 1000	1800 1800 1000 1000 1000 1000	(IN SEATING BOWL		
R2 - Re: R3 - Pla R4 - Pla R5 - Pla	sults Data Entry sma Scoreboard sma Scoreboard CAMERA POSITION Description Footprint Camera Position Footprint Camera Position Footprint Camera Position Overhead Camera Position Overhead Camera Position	L 1800 1000 1000 1000 1000 1800	1800 1800 1000 1000 1000 1000 1800	(IN SEATING BOWL		
R2 - Re: R3 - Pla R4 - Pla R5 - Pla	sults Data Entry sma Scoreboard sma Scoreboard sma Scoreboard CAMERA POSITION Description Footprint Camera Position Footprint Camera Position Footprint Camera Position Overhead Camera Position Overhead Camera Position Overhead Camera Position	L 1800 1800 1000 1000 1000 1000 1800 1000	1800 1800 1000 1000 1000 1000 1000 1800 1000	(IN SEATING BOWL		
R2 - Res R3 - Pla R4 - Pla R5 - Pla	sults Data Entry sma Scoreboard sma Scoreboard sma Scoreboard CAMERA POSITION Description Footprint Camera Position Footprint Camera Position Footprint Camera Position Overhead Camera Position Overhead Camera Position Footprint Camera Position Footprint Camera Position Footprint Camera Position Footprint Camera Position Footprint Camera Position	L 1800 1800 1000 1000 1000 1800 1000 1000 1000	1800 1800 1000 1000 1000 1000 1800 1000 1000	(IN SEATING BOWL		
R2 - Res R3 - Pla R4 - Pla R5 - Pla Footprint AA AB AC AD AC AD AC AD AC AD AC AD AC AD AC AD AC AD AC AC AC AD AC AC AC AC AC AC AC AC AC AC AC AC AC	sults Data Entry sma Scoreboard sma Scoreboard sma Scoreboard CAMERA POSITION Description Footprint Camera Position Footprint Camera Position Footprint Camera Position Overhead Camera Position Overhead Camera Position Overhead Camera Position Footprint Camera Position Footprint Camera Position Footprint Camera Position Footprint Camera Position Footprint Camera Position Footprint Camera Position Ra PLATFORM & FOC	L 1800 1000 1000 1000 1000 1000 1000 1000 1000 DTPRINTS -	1800 1800 1000 1000 1000 1000 1800 1000 1000 1000 SQ(S)	(IN SEATING BOWL		
R2 - Res R3 - Pla R4 - Pla R5 - Pla Footprint AA AB AC AD AC AD AE AG AH P/P	sults Data Entry sma Scoreboard sma Scoreboard sma Scoreboard CAMERA POSITION Description Footprint Camera Position Footprint Camera Position Footprint Camera Position Overhead Camera Position Overhead Camera Position Overhead Camera Position Footprint Camera Position Footprint Camera Position Footprint Camera Position Footprint Camera Position Footprint Camera Position Footprint Camera Position Ra PLATFORM & FOC	L 1800 1800 1000 1000 1000 1800 1000 1000 1000	1800 1800 1000 1000 1000 1000 1800 1000 1000	(IN SEATING BOWL)		





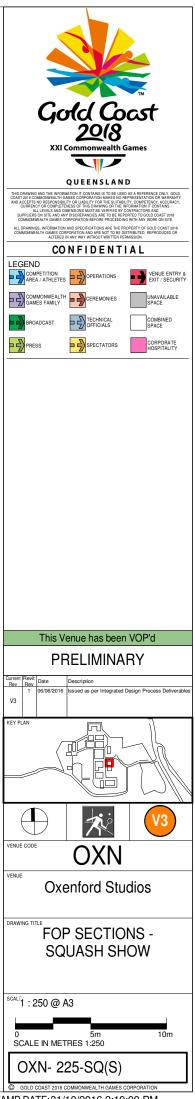




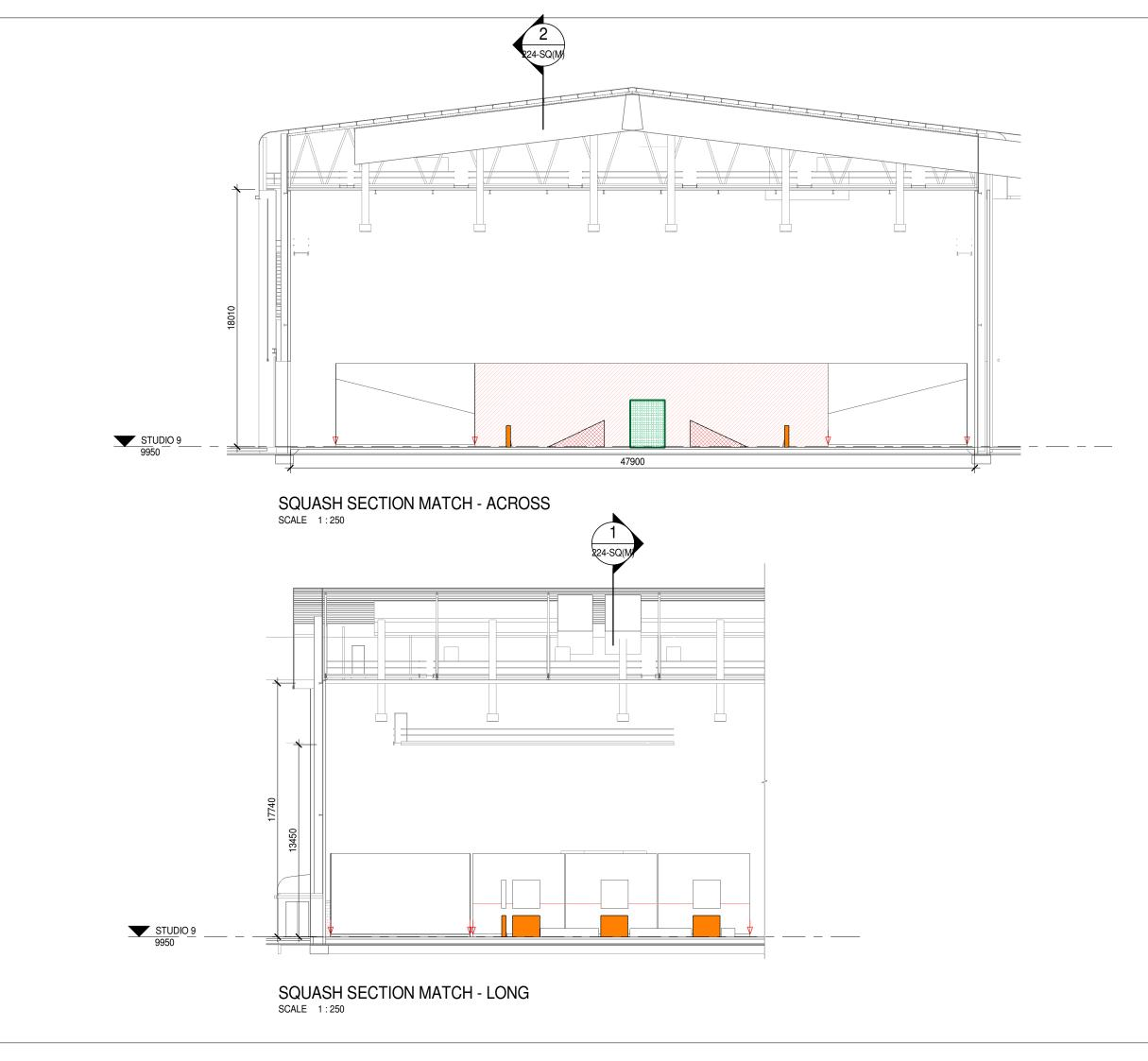


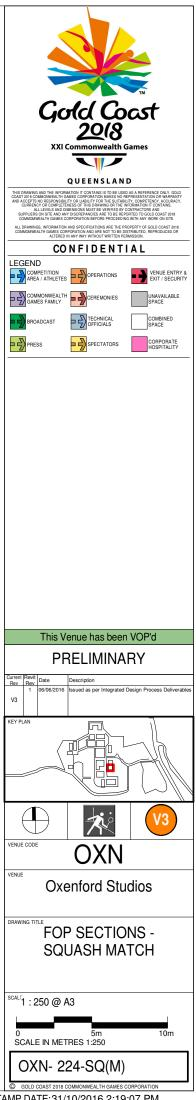
Sports (S)	Sports (S)	Sports (S)	Sports (S)	Sports (S)	Sports (S)	Space Code	Medical (ME)	Space Code	Results (R)	Space Code	Phot
Courts 16-18	Courts 16-18	Courts 13-15	Courts 13-15	Courts 10-12	Courts 10-12		ME3 - FOP Medical		R13 - Results Data Entry		PH1
S17 - Athlete Services	S36 - Athlete	S87 - Athlete Services	S58 - Athlete	S64 - Athlete	S83 - Manager		ME4 - FOP Medical		R14 - Results Data Entry		PH2 -
S18 - Manager	S37 - Athlete	S40 - Manager	S59 - Athlete	S65 - Athlete	S84 - Athlete Services		ME5 - FOP Medical		R15 - Results Data Entry		PH3
S19 - Coach	S38 - Coach	S41 - Coach	S60 - Coach	S66 - Coach	S89 - Assistant Referee		ME6 - FOP Medical		R16 - Results Data Entry		PH4 ·
S20 - Athlete	S39 - Manager	S42 - Athlete	S61 - Manager	S67 - Manager	S90 - Referee		Anti Danina (D)		R17 - Results Data Entry		PH5
S21 - Athlete	S88 - Athlete Services	S23 - Athlete	S86 - Athlete Services	S68 - Court Attendant	S91 - Assistant Referee		Anti-Doping (D)		R18 - Results Data Entry		PH6
S22 - Coach	S107 - Assistant Referee	S44 - Coach	S98 - Assistant Referee	S69 - Court Attendant	S92 - Assistant Referee		D3 - Doping Chaperone		R19 - Results Data Entry		PH7
S23 - Manager	S108 - Referee	S45 - Manager	S99 - Referee	S70 - Manager	S93 - Referee		D4 - Doping Chaperone		R20 - Results Data Entry		PH8
S24 - Court Attendant	S109 - Assistant Referee	S46 - Court Attendant	S100 - Assistant Referee	S71 - Coach	S94 - Assistant Referee		D5 - Doping Chaperone		R21 - Results Data Entry		PH9
S25 - Court Attendant	S110 - Referee	S47 - Court Attendant	S101 - Assistant Referee	S72 - Athlete	S95 - Assistant Referee S96 - Referee		D6 - Doping Chaperone		R22 - Results Data Entry		PH10
S26 - Manager	S111 - Assistant Referee	S48 - Manager	S102 - Referee	S73 - Athlete	S96 - Referee S97 - Assistant Referee		Bo Boping Onaperone		R23 - Results Data Entry R24 - Scoreboard		PH11
S27 - Coach	S112 - Assistant Referee	S49 - Coach	S103 - Assistant Referee	S74 - Coach	597 - Assistant hereiee		Results (R)		R25 - Scoreboard		
S28 - Athlete	S113 - Assistant Referee	S50 - Athlete	S104 - Assistant Referee	S75 - Manager S76 - Court Attendant					R26 - Scoreboard		
S29 - Athlete	S114 - Referee	S51 - Athlete	S105 - Referee	S77 - Court Attendant			R6 - Results Data Entry		R27 - Scoreboard		
S30 - Coach S31 - Manager	S115 - Assistant Referee	S52 - Coach S53 - Manager	S106 - Assistant Referee	S78 - Manager			R7 - Results Data Entry		R28 - Scoreboard		
S32 - Court Attendant		S54 - Court Attendant	Courts 10-12	S79 - Coach			R8 - Results Data Entry		R29 - Scoreboard		
S33 - Court Attendant		S55 - Court Attendant	S85 - Athlete Services	S80 - Athlete			R9 - Results Data Entry		R30 - Scoreboard		
S34 - Manager		S56 - Manager	S62 - Manager	S81 - Athlete			R10 - Results Data Entry		R31 - Scoreboard		
S35 - Coach		S57 - Coach	S63 - Coach	S82 - Coach			R11 - Results Data Entry		R32 - Scoreboard		



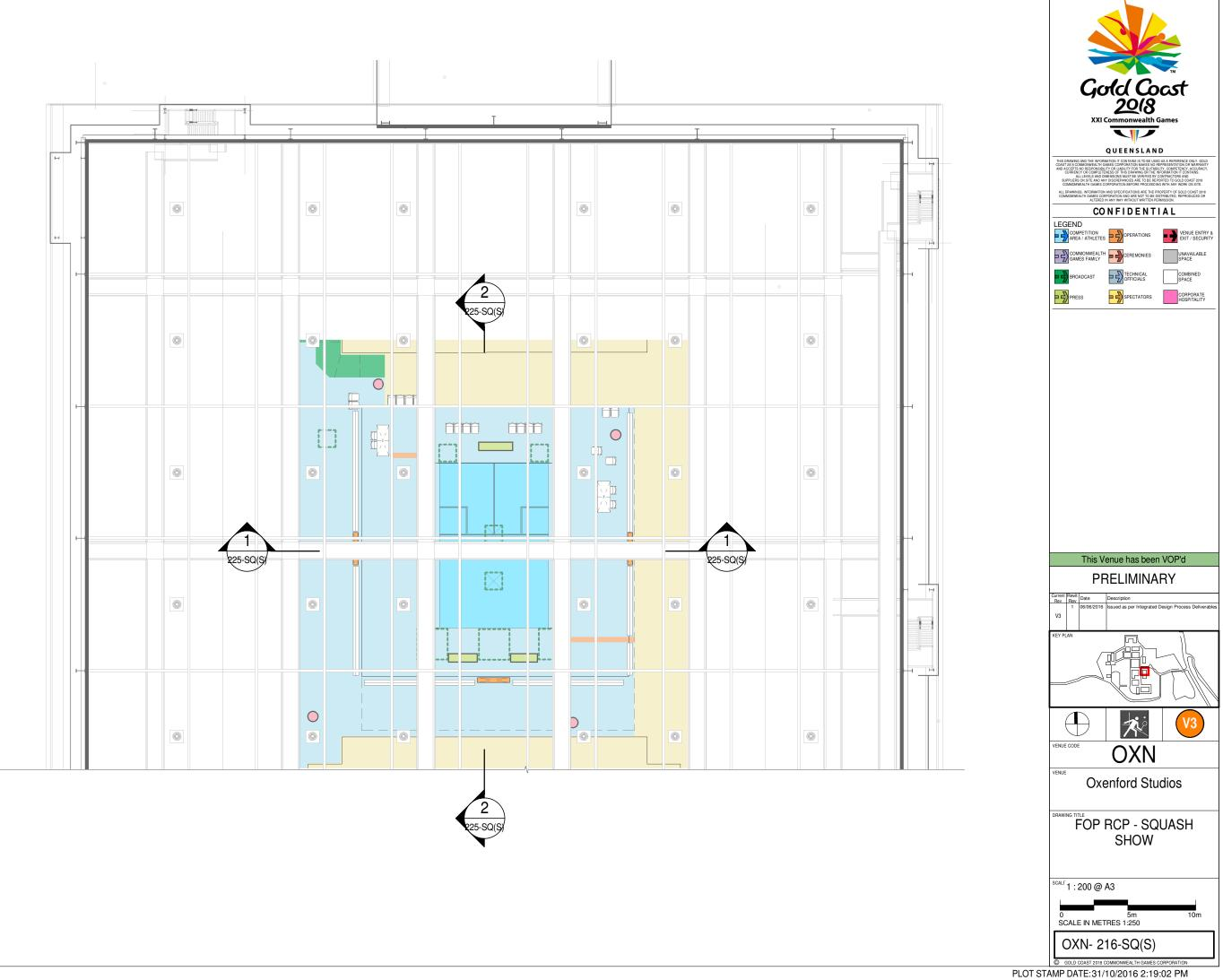


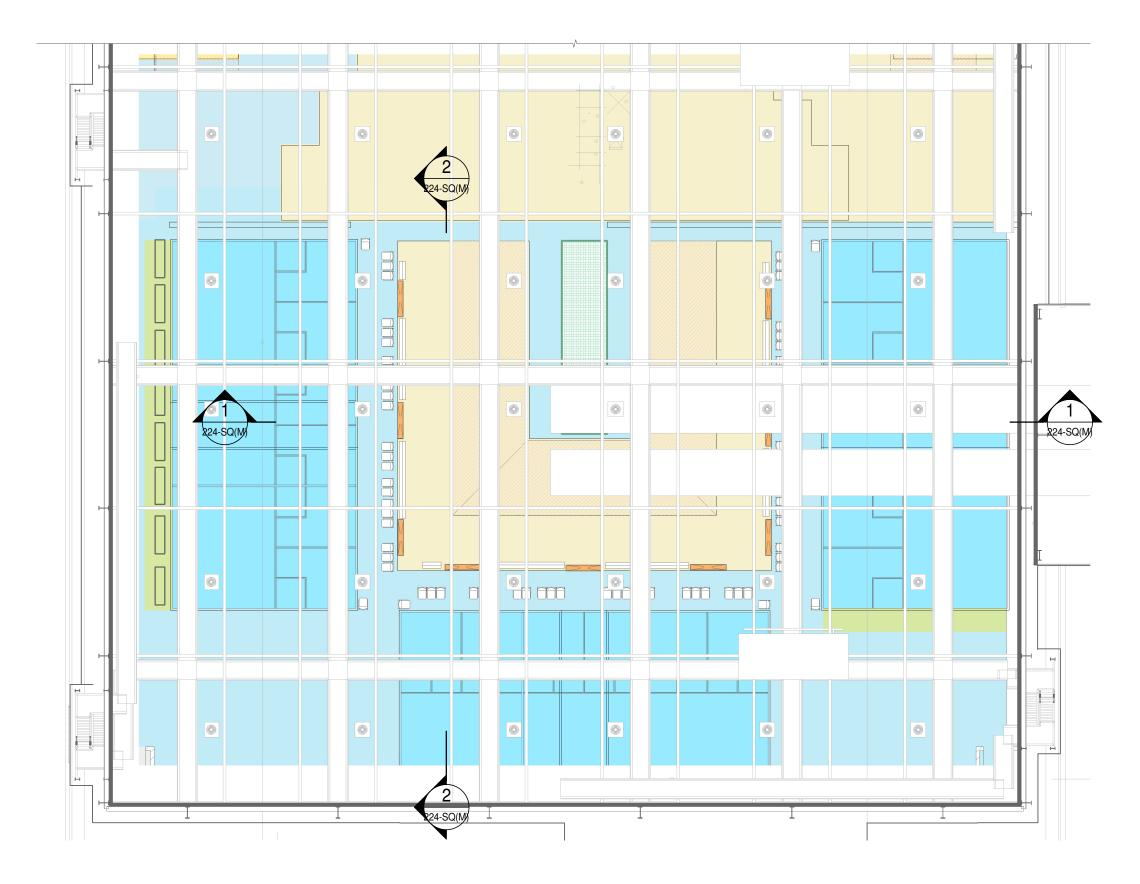
PLOT STAMP DATE: 31/10/2016 2:19:09 PM

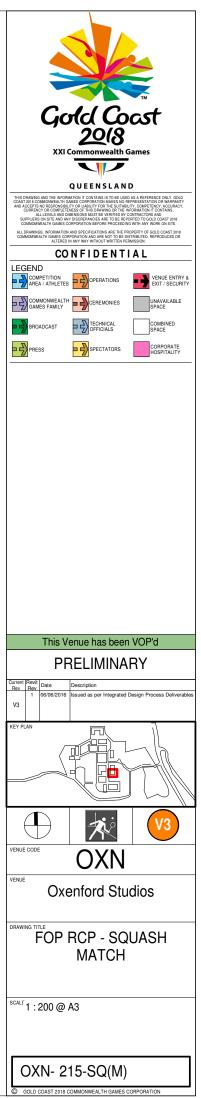




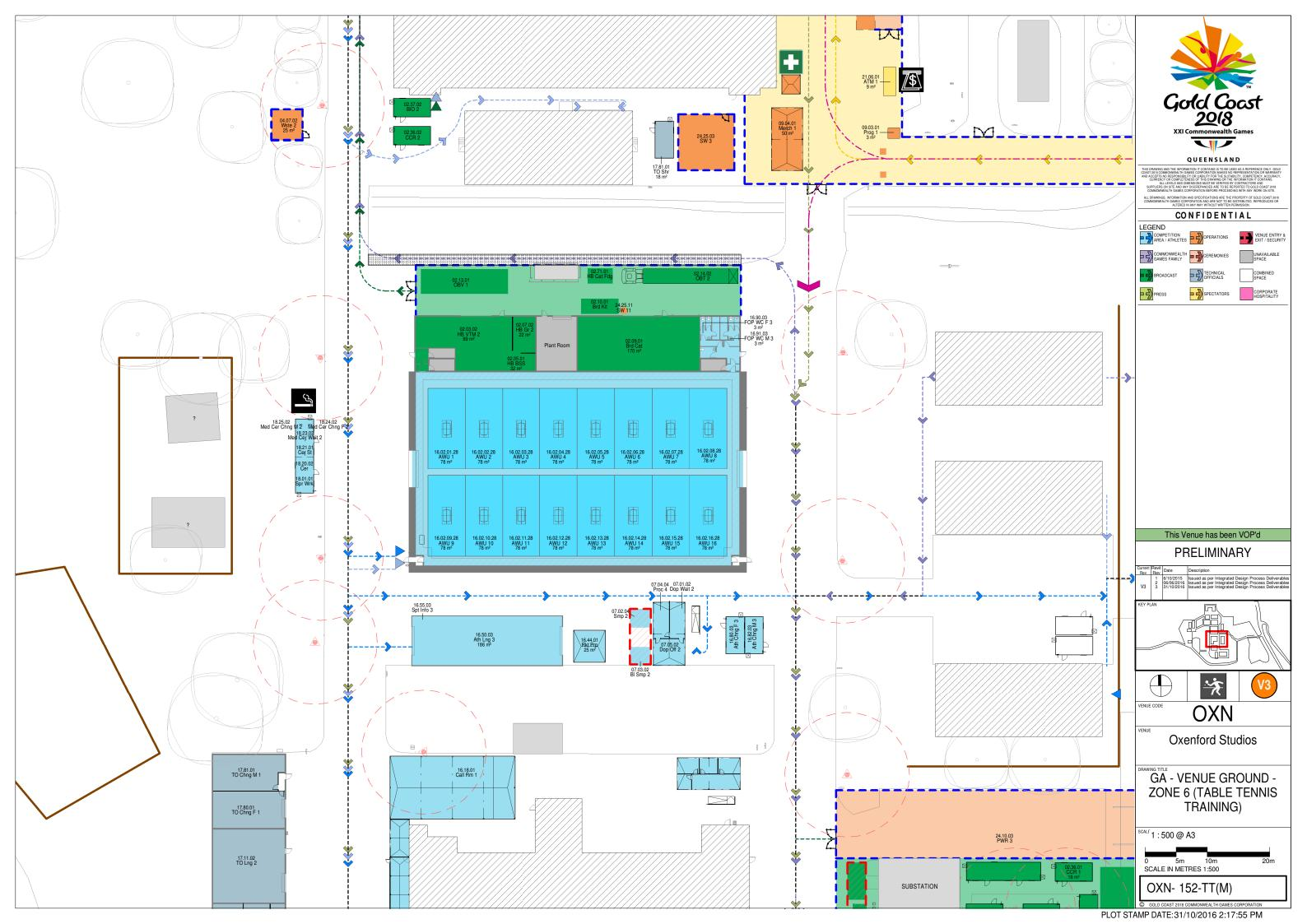
PLOT STAMP DATE: 31/10/2016 2:19:07 PM



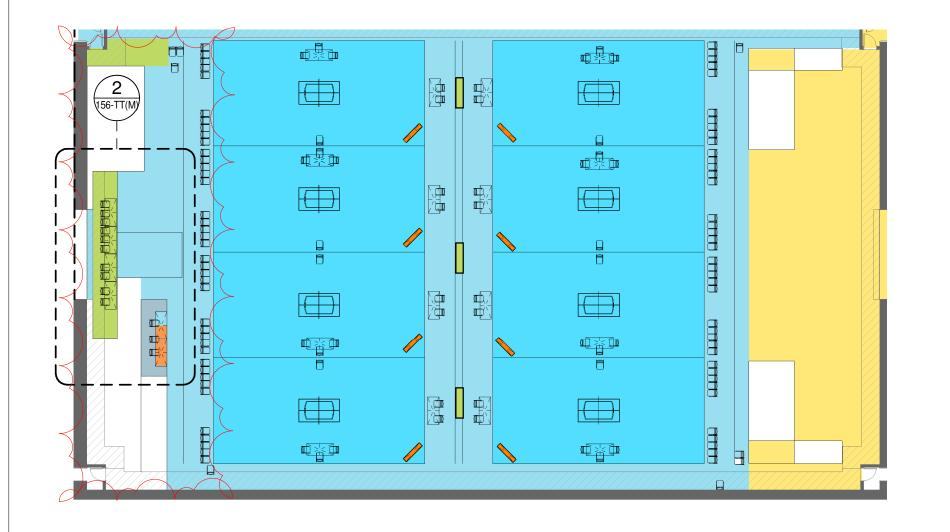




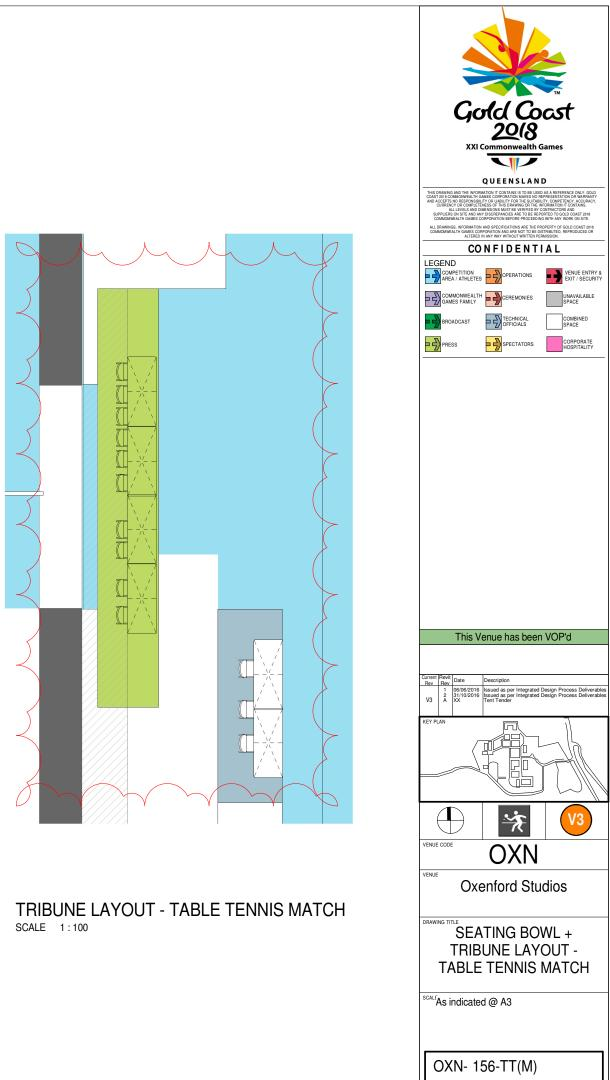
PLOT STAMP DATE:31/10/2016 2:18:48 PM





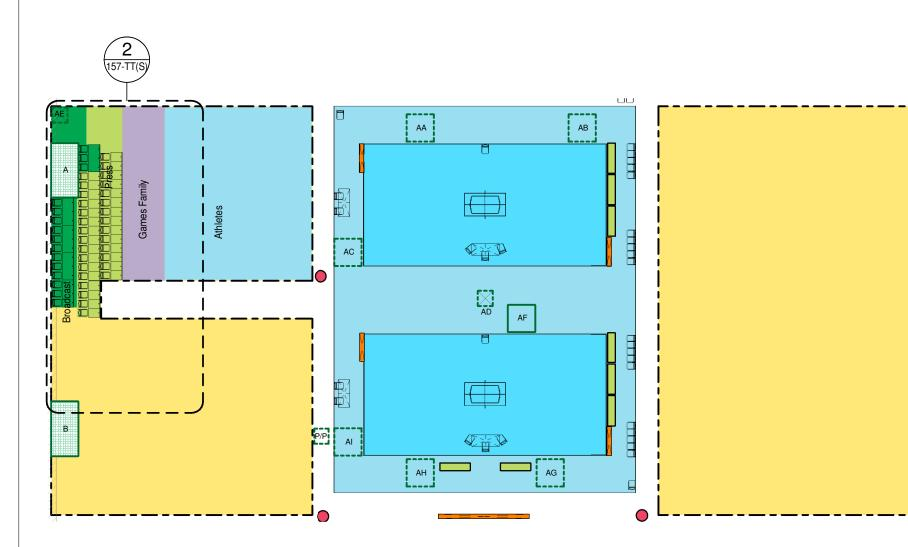


SEATING BOWL - TABLE TENNIS MATCH SCALE 1:250

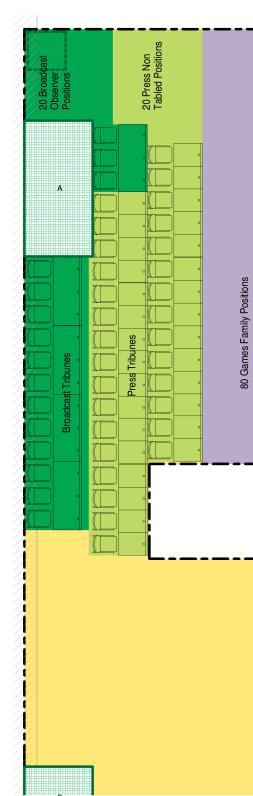


	CAMERA POSITIONS - TT(S)						
Footprint	Description	L	W				
AA	Footprint Camera Position	1800	1800				
AB	Footprint Camera Position	1800	1800				
AC	Footprint Camera Position	1800	1800				
AD	Overhead Camera Position	1000	1000				
AE	Overhead Camera Position	1000	1000				
AF	Fixed Camera Position	1800	1800				
AG	Footprint Camera Position	1800	1800				
AH	Footprint Camera Position	1800	1800				
AI	Footprint Camera Position	1800	1800				
P/P	Footprint Camera Position	1000	1000				

CAMERA PLATFORM & FOOTPRINTS - TT(S)						
Platform	Description	L	W			
Α	Raised Camera Platform	3600	1800			
В	Raised Camera Platform	3600	1800			




SEATING BOWL - TABLE TENNIS SHOW SCALE 1:250

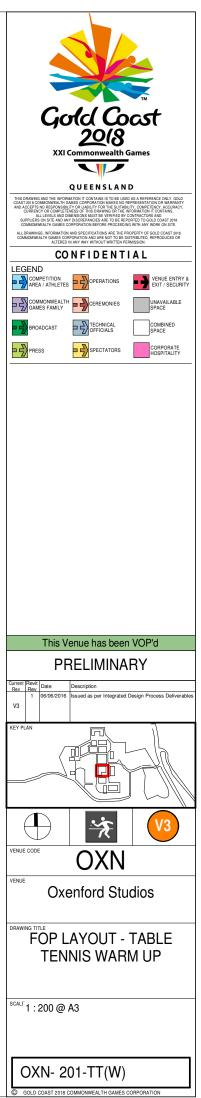


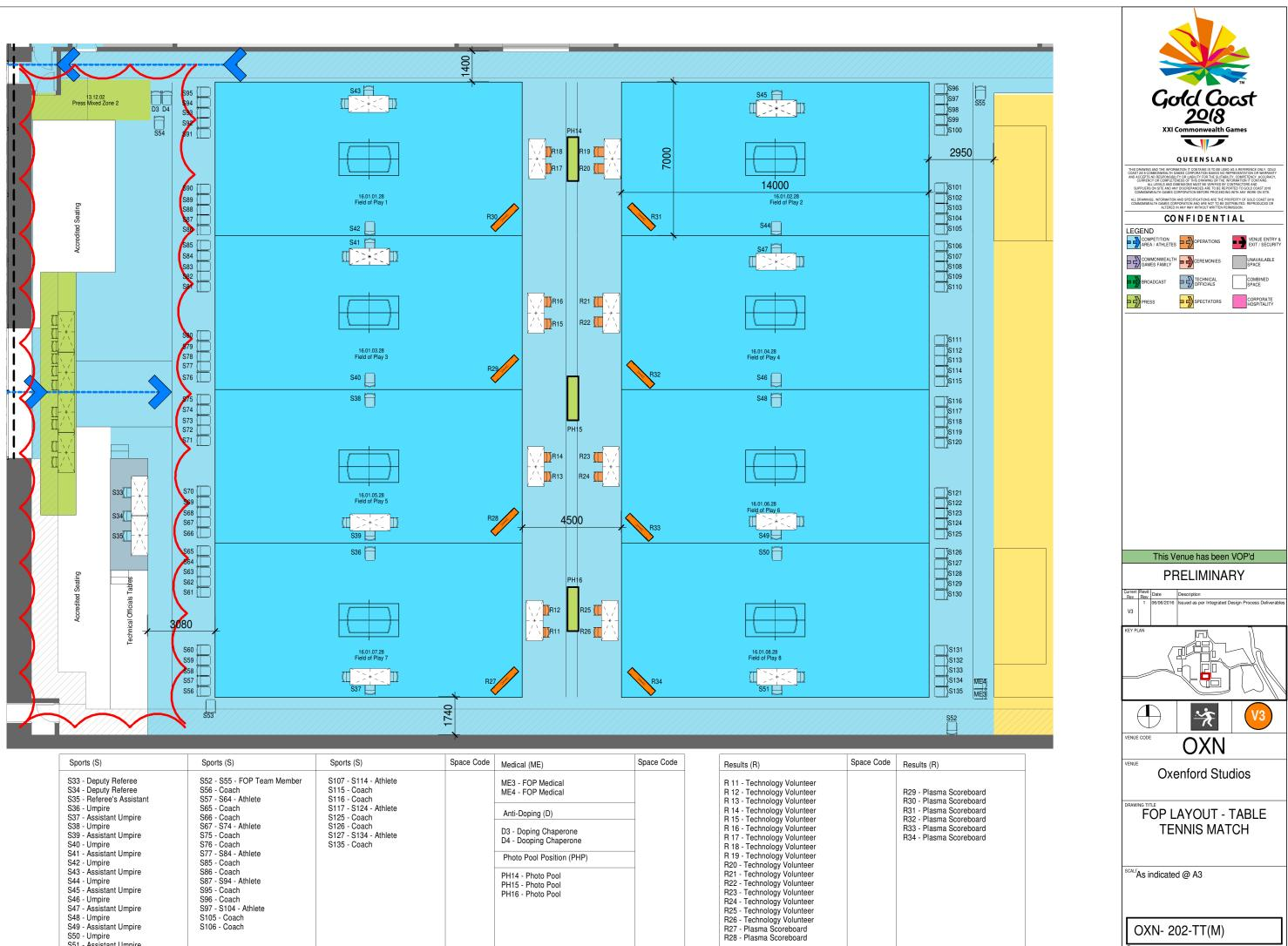
TRIBUNE LAYOUT - TABLE TENNIS SHOW SCALE 1:100

TRIBUNES - TT(S)	
Tribune Types	Total
3 Bay Broadcast Tribune (1.8m Long)	5
1 Bay Press Tribune (0.6m Long)	30



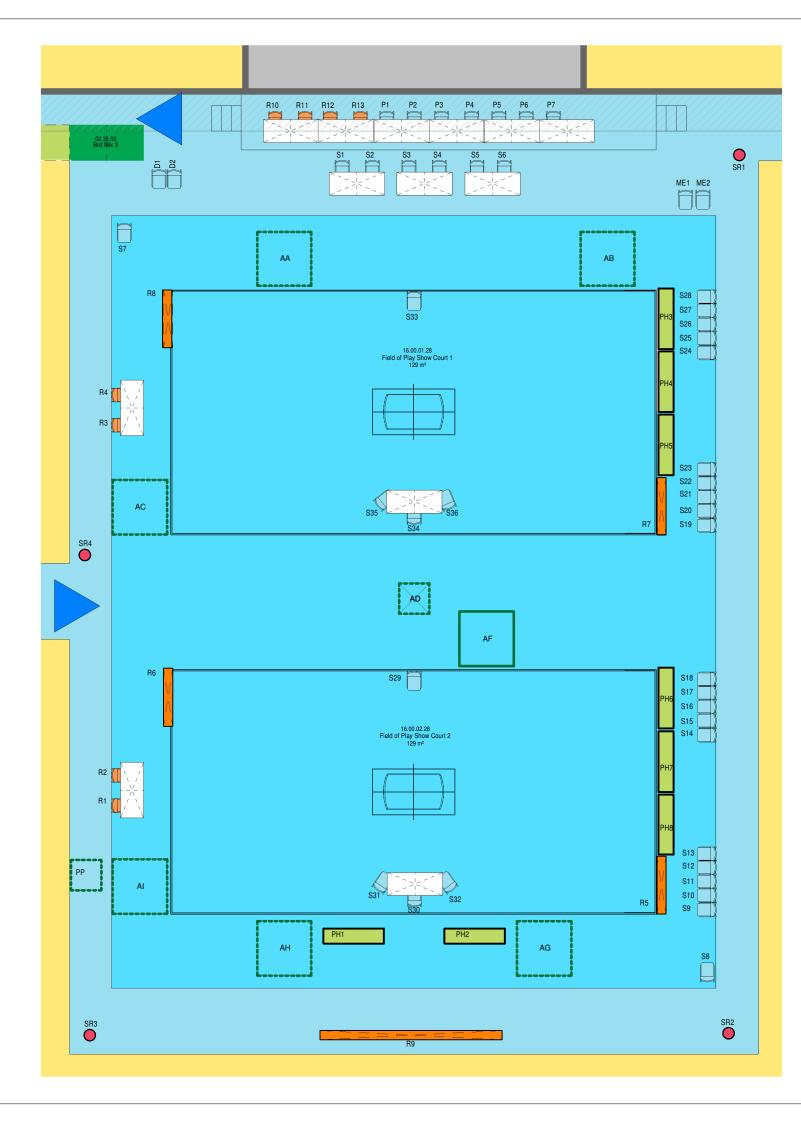
52000 1970 48020 2010 1970 2010 6000 6000 6000 6000 6000 6000 6000 6000 + 2610 16.02.01.28 Athlete Warm Up 1 78 m² 16.02.02.28 Athlete Warm Up 2 78 m² 16.02.03.28 Athlete Warm Up 3 78 m² 16.02.04.28 Athlete Warm Up 4 78 m² 16.02.05.28 Athlete Warm Up 5 78 m² 16.02.06.28 Athlete Warm Up 6 78 m² 16.02.07.28 Athlete Warm Up 7 78 m² 16.02.08.28 Athlete Warm Up 8 78 m² \square 13000 31110 1000 \square \square \square \bigcap 13000 Y 16.02.09.28 Athlete Warm Up 9 78 m² 16.02.10.28 Athlete Warm Up 10 78 m² 16.02.13.28 Athlete Warm Up 13 78 m² 16.02.14.28 Athlete Warm Up 14 78 m² 16.02.15.28 Athlete Warm Up 15 78 m² 16.02.16.28 Athlete Warm Up 16 78 m² 16.02.11.28 Athlete Warm Up 11 78 m² 16.02.12.28 Athlete Warm Up 12 78 m² Ip Desk T +1500





Sports (S)	Sports (S)	Sports (S)	Space Code	Medical (ME)	Space Code	Results (R)	Space Code	Results (R)
Sports (S) S33 - Deputy Referee S34 - Deputy Referee S35 - Referee's Assistant S36 - Umpire S37 - Assistant Umpire S39 - Assistant Umpire S40 - Umpire S41 - Assistant Umpire S42 - Umpire S43 - Assistant Umpire S44 - Umpire	Sports (S) S52 - S55 - FOP Team Member S56 - Coach S57 - S64 - Athlete S65 - Coach S66 - Coach S67 - S74 - Athlete S75 - Coach S76 - Coach S77 - S84 - Athlete S85 - Coach S86 - Coach S87 - S94 - Athlete	Sports (S) S107 - S114 - Athlete S115 - Coach S116 - Coach S125 - Coach S126 - Coach S126 - Coach S127 - S134 - Athlete S135 - Coach	Space Code	ME3 - FOP Medical ME4 - FOP Medical Anti-Doping (D) D3 - Doping Chaperone D4 - Dooping Chaperone Photo Pool Position (PHP) PH14 - Photo Pool	Space Code	R 11 - Technology Volunteer R 12 - Technology Volunteer R 13 - Technology Volunteer R 14 - Technology Volunteer R 15 - Technology Volunteer R 16 - Technology Volunteer R 17 - Technology Volunteer R 18 - Technology Volunteer R 19 - Technology Volunteer R 20 - Technology Volunteer R 21 - Technology Volunteer	Space Code	Results (R) R29 - Plasma Scoreb R30 - Plasma Scoreb R31 - Plasma Scoreb R32 - Plasma Scoreb R33 - Plasma Scoreb R34 - Plasma Scoreb
S44 - Onipile S45 - Assistant Umpire S46 - Umpire S47 - Assistant Umpire S48 - Umpire S49 - Assistant Umpire S50 - Umpire S51 - Assistant Umpire	567 - 594 - Athlete S95 - Coach S96 - Coach S97 - S104 - Athlete S105 - Coach S106 - Coach			PH15 - Photo Pool PH16 - Photo Pool		R22 - Technology Volunteer R23 - Technology Volunteer R24 - Technology Volunteer R25 - Technology Volunteer R26 - Technology Volunteer R27 - Plasma Scoreboard R28 - Plasma Scoreboard		

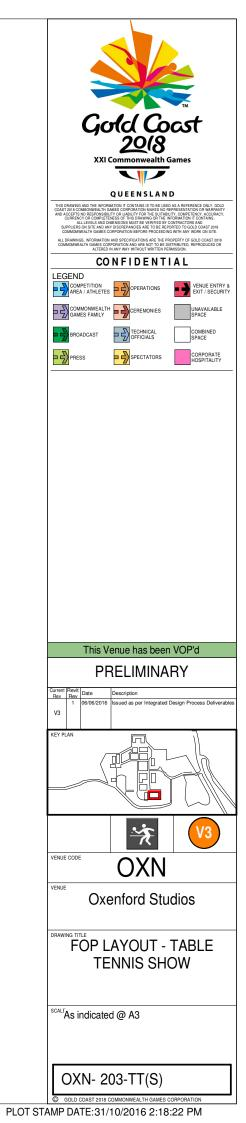
C GOLD COAST 2018 COMMONWEALTH GAMES CORPORA PLOT STAMP DATE: 31/10/2016 2:18:20 PM



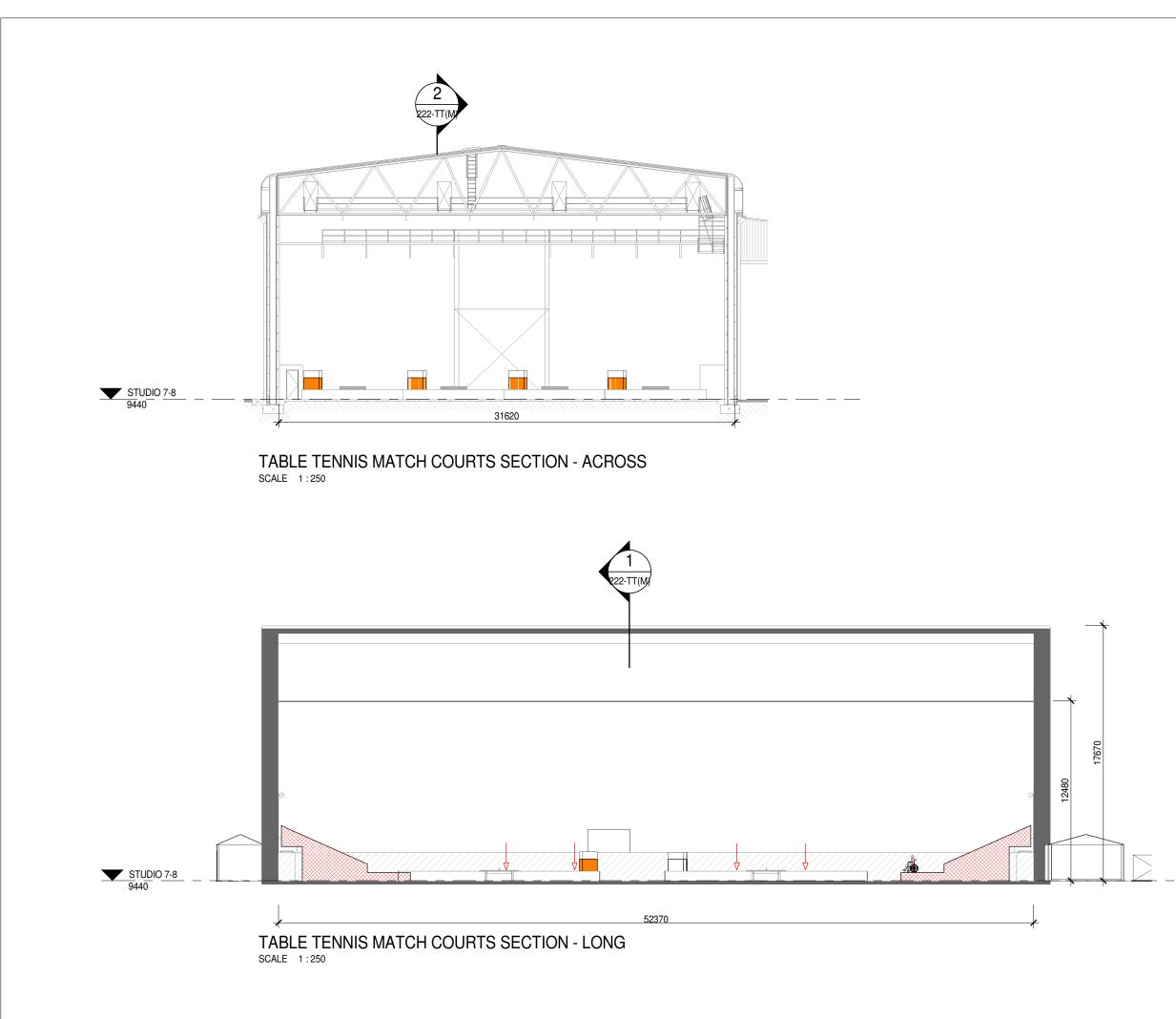
Sports (S)	Space Code	Medical (ME)	Space Cod
S1 - Technical Operations Manager S2 - Sport Competition Manager		ME1 - FOP Medical ME2 - FOP Medical	
S3 - Technical Delegate S4 - Referee		Anti-Doping (D)	
S5 - Deputy Referee S6 - Referee's Assistant S7 - FOP Team Member S8 - FOP Team Member		D1 - Doping Chaperone D2 - Dooping Chaperone	
S9 - Coach S10 - S17 - Athlete		Photo Pool Position (PH)	
S18 - Coach S19 - Coach S20 - S27 - Athlete S28 - Coach S29 - Umpire S30 - Assistant Umpire S31 - Assistant Umpire S32 - Assistant Umpire		PH1 - Photo Pool PH2 - Photot Pool PH3 - Photo Pool PH4 - Photo Pool PH5 -Photo Pool PH6 - Photo Pool PH7 - Photo Pool PH8 - Photo Pool	
S33 - Umpire S34 - Assistant Umpire		Security (SR)	
S35 - Assistant Umpire S36 - Assistant Umpire		SR1 - Security Personnel SR2 - Security Personnel SR3 - Security Personnel SR4 - Security Personnel	
Results (R)	Space Code		
R1 - Technology Volunteer R2 - Technology Volunteer R3 - Technology Volunteer R4 - Technology Volunteer R5 - Plasma Scoreboard R6 - Plasma Scoreboard R7 - Plasma Scoreboard R8 - Plasma Scoreboard R9 - Videoboard R10 - Data Entry R11 - Data Entry R12 - Timing and Scoring R13 - Timing and Scoring			
Sports Presentation (P)			
P1 - Announcer P2 - Producer P3 - PA P4 - Vision Mixer P5 - Video Operator P6 - Audio Operator P7 - Lighting Operator			

CAMERA POSITIONS - TT(S)						
Footprint	Description	L	W			
AA	Footprint Camera Position	1800	1800			
AB	Footprint Camera Position	1800	1800			
AC	Footprint Camera Position	1800	1800			
AD	Overhead Camera Position	1000	1000			
AE	Overhead Camera Position	1000	1000			
AF	Fixed Camera Position	1800	1800			
AG	Footprint Camera Position	1800	1800			
AH	Footprint Camera Position	1800	1800			
Al	Footprint Camera Position	1800	1800			
P/P	Footprint Camera Position	1000	1000			

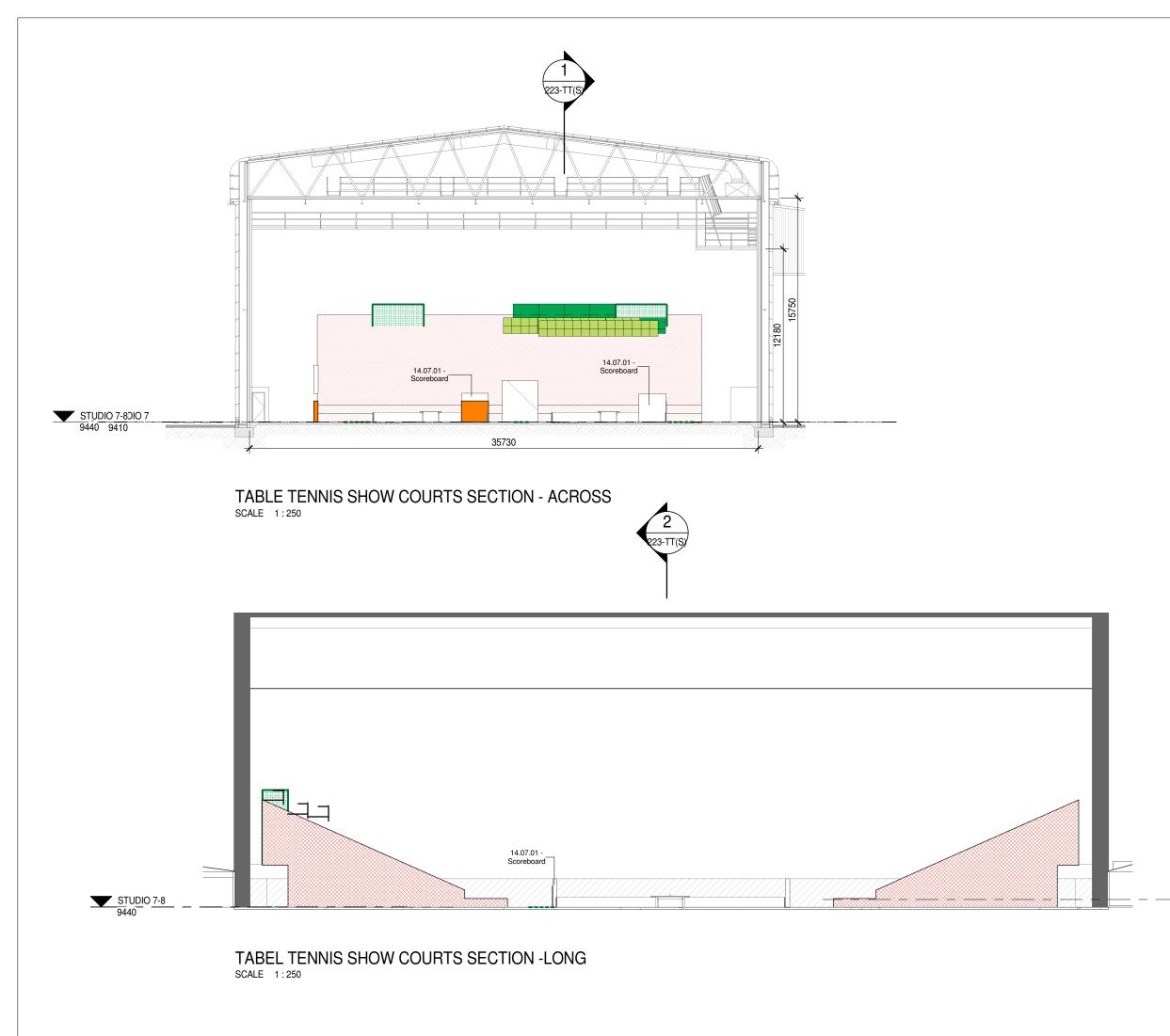
CAME	CAMERA PLATFORM & FOOTPRINTS - TT(S)				
Platform	Description	L	W		
А	Raised Camera Platform	3600		(IN SEATING	
В	Raised Camera Platform	3600	1800	(IN SEATING	



G BOWL) G BOWL)

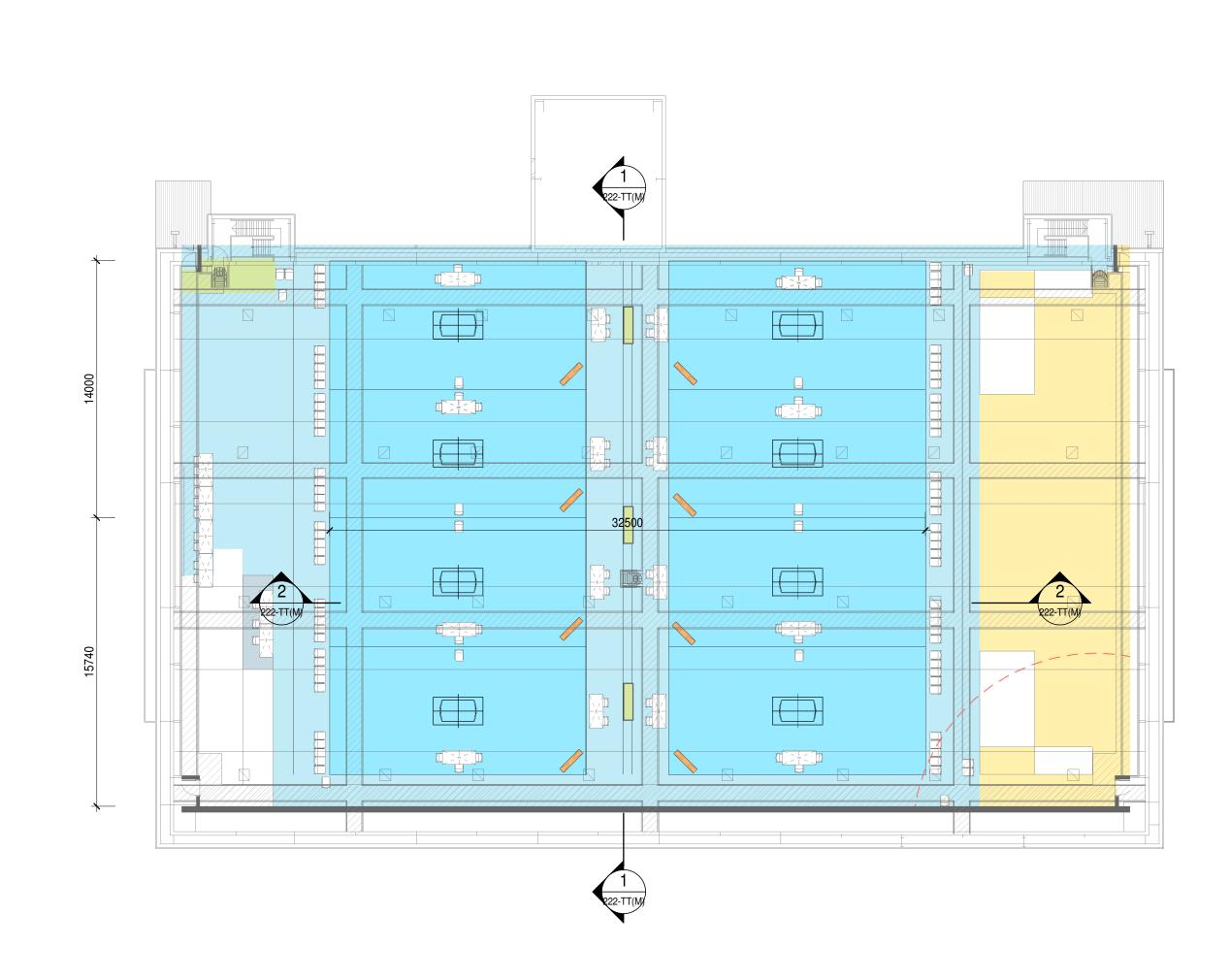


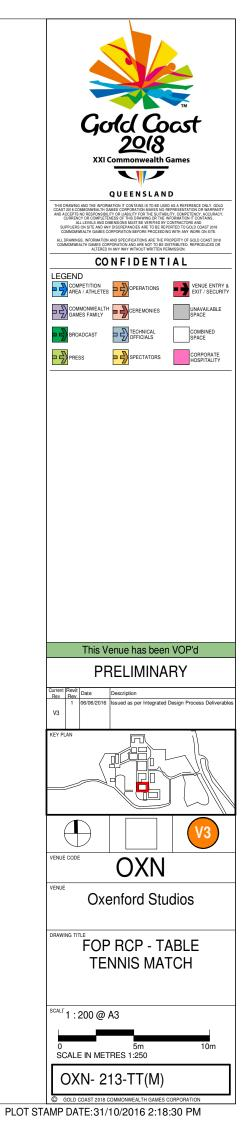


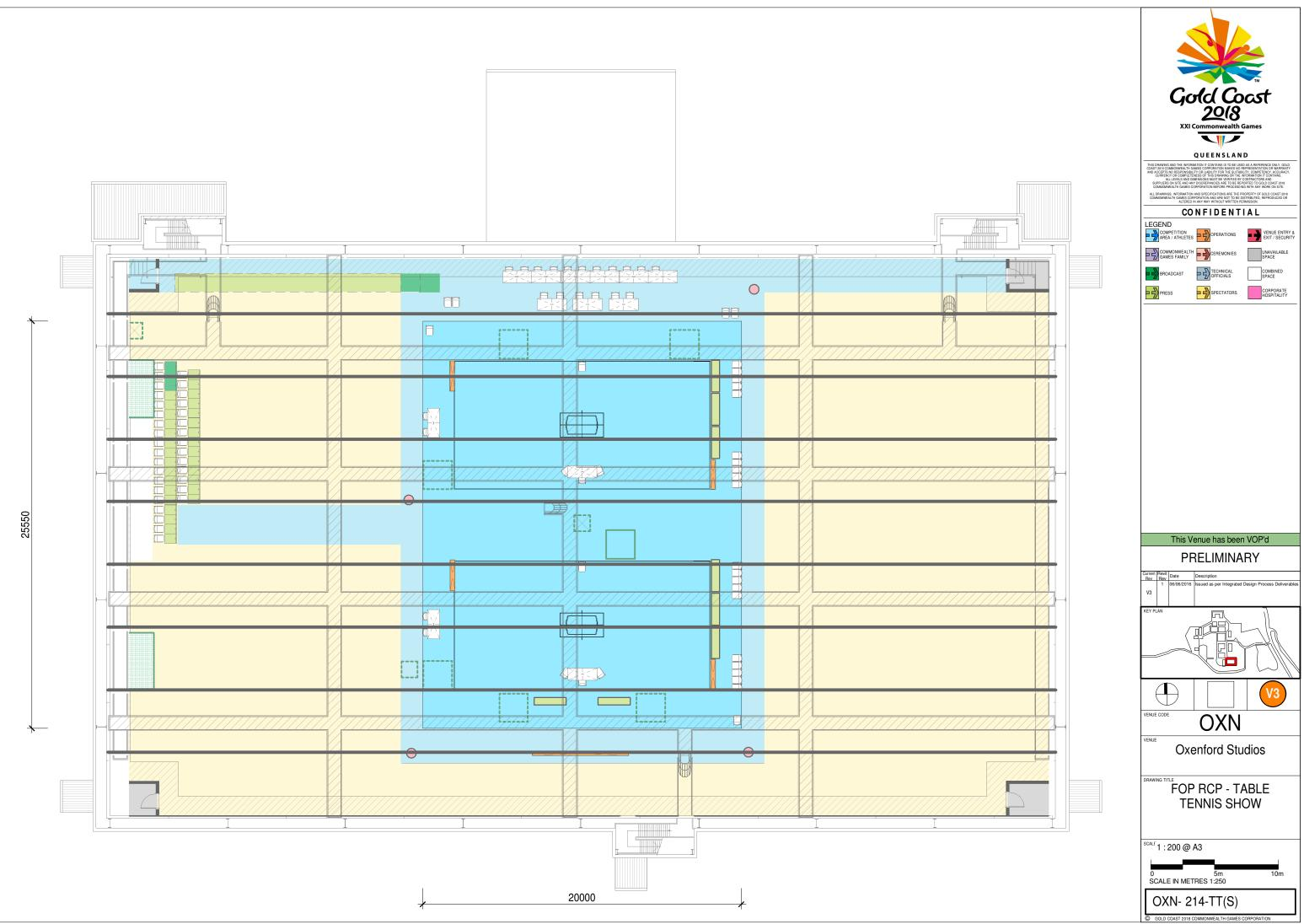





PLOT STAMP DATE: 31/10/2016 2:19:05 PM





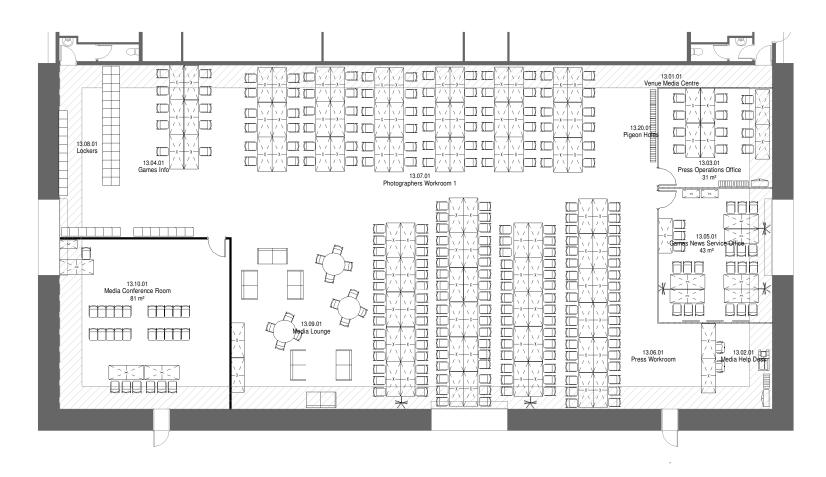


PLOT STAMP DATE:31/10/2016 2:18:32 PM

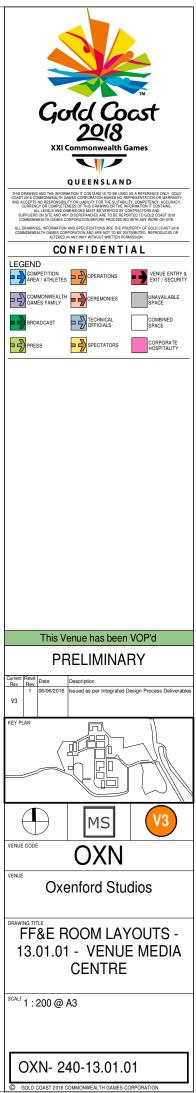


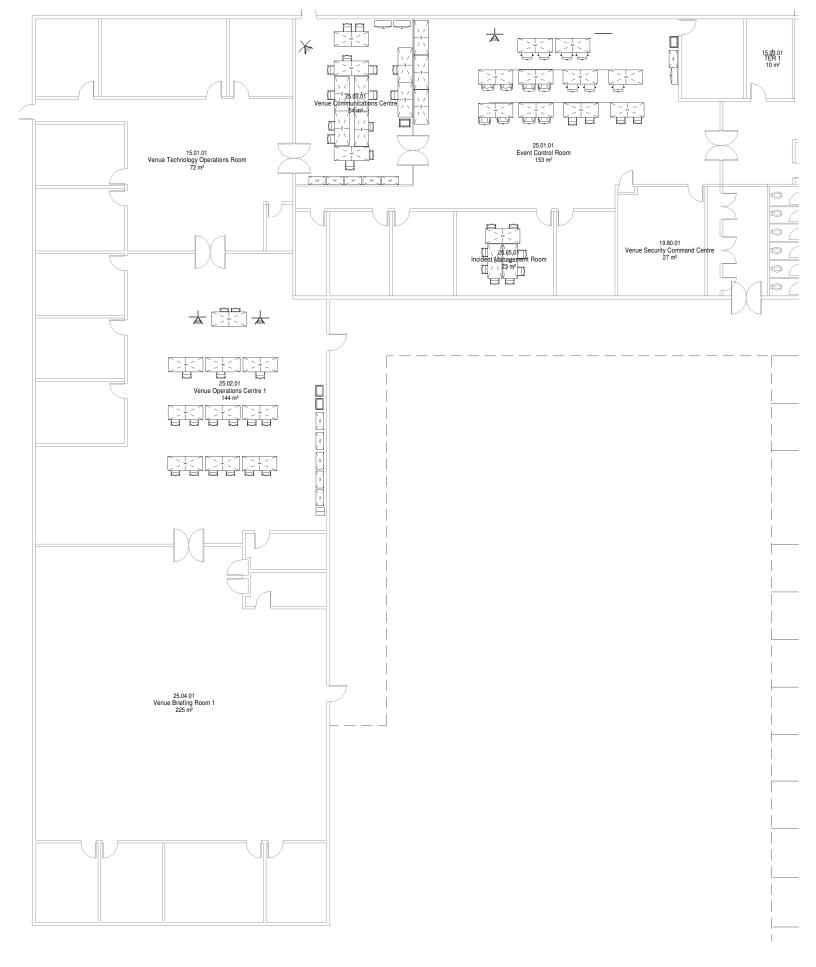
08.03.01 - WORKFORCE BREAK SCALE 1:200





13.01.01 - VENUE MEDIA CENTRE SCALE 1:200





25.01.01 - EVENT CONTROL ROOM SUITE

